

Content

Our strengths

- 4 Quality and manufacturing "Made in Germany"
- Technical support / service
- 8 Contact Person
- 9 Social responsibility

Voltage tester up to 1 kV

- 12 Type overview
- 14 Prüfball SPB analog
- 16 Prüfball SPB digital
- 18 Electricity meter Prüfball ZAP analog
- 20 Electricity meter Prüfball ZAP digital
- 22 Accessories SPB / ZAP -
- 24 MultiSafe DSP 4
- 26 MultiSafe DSP 5
- 28 ProfiSafe LSP 4
- 30 Accessories DSP / LSP -
- 32 HW-Prüfer for flooded electrical installations
- 34 Prüfball SPB for subways with 3rd-rail

Telescope voltage tester up to 36 kV

- 38 Type overview telescope voltage tester
- 40 TT 1 for trams
- 42 TT 36 for railways and switchgear
- 44 TT-FL for power overhead lines
- 46 TT-OB for trolleybusses

High voltage tester up to 36 kV

- 50 Type overview high voltage tester
- 52 MultiSafe HS 5
- 54 MultiSafe HS 11
- 56 MultiSafe HS 36

Ex-proof measuring and testing devices

- 60 Type overview measuring and testing devices
- 62 Earth resistance tester ΩMegaSafe EP
- 64 Insulation tester ΩMegaSafe ISO
- 66 Accessories EP / ISO -
- 68 Multimeter VarioSafe EXM 25
- 70 Accessories EXM -

Sal

- 72 Article list
- 94 Inquiry and order

Quality creates safety



Our strengths

Quality creates safety

Quality is a precondition for safe products



As a family enterprise, we set extraordinary standards in the quality and safety of our measuring and testing equipment. With our high-quality products, we provide our customers maximum safety within electrical systems.

Tradition and innovation, complete manufacturing and quality control in Germany, as well as customer-specific solutions in various application areas are the strengths and the guarantee of the quality promise of Tietzsch.

Tradition and innovation

Already in **1953**, we were able to manufacture the particularly robust and safe "Prüfball" with its innovative dust-proof rubber housing.

Today, we develop and produce voltage testers, high voltage testers and explosion-proof devices under highest quality and safety requirements and offer customised solutions tailor-made applications. Easy operation and reliable displays underline the functionality of our devices and correspond with today's customer requirements.



Certified safety and quality



Our measuring and testing equipment is subject to constant quality control.

Regular production monitoring is carried out by VDE, UL and DEKRA.

- VDE certificates for voltage testers and their annual production control
- UL / CSA certificate for the USA-Canada version of the MultiSafe
- DEKRA-EXAM and TÜV certificates for explosion-proof measuring instruments and the annual QM auditing of the production facility

Manufacturing "Made in Germany" ///

All our products are "Made in Germany".

Based on complete in-house manufacturing process, we ensure the highest level of quality and provide you with special tailor-made solutions.

This includes the careful selection of high-quality materials and the complete testing of each individual device.



Company headquarters and production in Ennepetal



Mechanical processing for accessories according to customer requirements



Ensuring quality through our own electronics production



Assembly of highly complex measuring systems



Tests up to 70 kV in our high voltage laboratory



100% inspection of each device



Technical support / service




In addition to our high-quality products, we offer comprehensive and professional customer service and technical support.

Our contact persons and specialists will be gladly available for your questions concerning our products and services.

Technical hotline +49 2333 861 77 03

We will find your solution



Are you looking for measuring and testing equipment for special applications?

Our service:

We would be pleased to advise you on specific problems and find tailor-made solutions. With our team of specialists and many years of experience, we demonstrate our strength and flexibility, even in small series.

We look forward to new challenges.

On site for you



Specific application place special demands on the measuring and testing equipment.

We would be glad to come to you to support you in special applications and develop joint solutions.

Repeated examination and calibration



For voltage testers over 1 kV, the period of repeated examination may not exceed 6 years. This is also recommended for voltage testers up to 1000V.


Depending on the area of application and the demands on the measuring and testing equipment, a repeated examination or a recalibration within a shorter period of time may be advisable.

Repair

We have very high demands on our measuring and testing equipment, which is subject to constant quality control.

Most modern electronics and high-quality materials guarantee a long life.

If a tester shows a damage or malfunction, you can have it repaired quickly and unbureaucratically.



Please send back the device to:

Rudolph Tietzsch GmbH & Co. KG Service Willringhauser Str. 18 58256 Ennepetal

ŏ

Contact person



Simone Niemann

info@tietzsch.de



Stefanie Hiby

info@tietzsch.de



Michael Tietzsch Managing director

mt@tietzsch.de



Heiko Dutz Technical director

entwicklung@tietzsch.de



Alexander Tietzsch Construction / development

at@tietzsch.de



Fabian Runke QM and High voltage laboratory

entwicklung@tietzsch.de

Sale and service: +49 2333 759 89

Technical hotline: +49 2333 861 77 03

Mo. - Thu. 8:00 am - 4:00 pm Fr. 8:00 am - 2:00 pm

Social responsibility



To assume social responsibility means to deal with ecological resources in a responsible manner. In this sense, we have developed completely maintenance-free voltage testers with innovative and particularly power-saving circuits. These work with all additional functions without batteries.

For production processes in our company, we have taken voluntary measures to reduce CO2 emissions. We almost exclusively use regenerative energies.

Electricity, which can not be generated by own solar systems, is supplemented by regional green power.

Additionally we installed heat pumps, which operate with regenerative energy and therefore are a significant contribution to environmental protection.



Urkunde

Seit dem 1. April 2012 fördert die Firma

Rudolph Tietzsch GmbH & Co. KG Willringhauser Straße 18 58256 Ennepetal

als grünstrom-Kunde Projekte und Modellvorhaben, die einen Beitrag zum Klimaschutz und zur Senkung der CO2-Emmisionen leisten.


Gevelsberg, 14. Dezember 2016







Voltage tester up to 1 kV



Type overview voltage tester up to 1 kV

Prüfball SPB Analog



- One-piece casing made of rubber
- Extremely safe and robust
- Maintenance-free without battery

Prüfball SPB Digital Prüfball ZAP



- Casing made of rubber
- Backlit LC-Display
- Maintenance-free



- Robust rubber casing
- iIntegrated test for electricity meter
- Maintenance-free

	500B	500PR	1000B	1000PR	500PRA	500L	1000L	ZAP 350	ZAP 350L	ZAP 1050L
Indicating range	20-5	500 V	50-1	000 V	20-500 V	50-500 V	50-1000 V	20-500 V	50-	500 V
Voltage warning LED without battery						•	-		-	
Voltage indication with value without battery	•	•	•	•	-	•	•		•	•
Connectible load for 30 mA RCD		•		-	-	•	-	=	•	•
Connectible load for electricity meter								350	W	1050 W
Vibration at load				•						
Acoustic signal at load					-					
Phase test single-pole	•	•		-	-	-	-	-	-	-
Phase sequence test	•	•		-	-	-	-	-	•	-
Continuity test	•	•		-	-	•	-	-	•	-
Resistance measuring device										
Frequency meter										
Front spot lighting										
Backlighted LCD						•	-		•	•
Protection category			IP 65			IF	65		IP 65	
Power supply		W	vithout ba	ttery*		Longlife	battery**	without battery*	Longlife	battery**
Overvoltage category	CAT IV	/ 500 V	CAT IV	1000 V	CATIV 500V	CAT IV 500 V	CAT IV 1000 V	CAT IV 300 V CAT III 500 V	CAT IV	/ 500 V
VDE GS in accordance with IEC 61243-3	•				-	-	-			
Article number	81411	81401	81414	81404	81402	81422	81423	81314	81315	81316
Page			14				16	18	_5	20

- * Maintenance-free due to integrated Lithium accu for additional functions, which recharges during voltage tests
- ** Maintenance-free due to integrated Longlife battery for additional functions




- Precise display
- Large measuring range
- Large illuminated LCD



MultiSafe DSP 5 LSP 4

- Precise display
- Very versatile
- 2-colour LC display



- Compact Easy handling Illuminated LCD
- Maintenance-free Safe test



- Rubber casing
- Illuminated
- Maintenance-free

4	4F	4ST	4FST	5B	5	5ST	LSP 4L	DSP-HW 2	1000L-UB-S
1-12	00 V AC / 0,	U3 - 1500 V	/ DC	0,15-1200	VAC / 0,03 -	1500 V DC	12-690 V	12 - 1000 V AC / 1500 V DC	50-1000 V
•	•	-	•	•	-	-	•		-
							•		•
					•	-			-
					approx	c. 15 W			
•	•	-			•		•		
					•		•		
				•	•				
	1 - 199	9 kΩ			0,01 - 999 kC	Ω			
					-				
		_			10.05				
	IP 6				IP 65		IP 65	IP 65	IP 65
	Battery 9			Batt	ery 2x 1,5 V	AAA	without battery*	Battery 9V 6LR61	Longlife battery**
	CAT IV CAT III 1	600 V 000 V		(CAT IV 1000	V	CAT IV 600 V CAT III 690 V	CAT IV 600 V CAT III 1000 V	CAT IV 1000 V
-	•	•	-	•	•	•	•		•
84402	84403	84405	84406	84502	84501	84503	85422	81347	81391
	24	1			26		28	32	34





Prüfball SPB Analog

Extreme robust safety casing made of solid rubber





500 V or 1000 V measurement range available

B-Type without push buttons (additional load)

The Prüfball SPB is the right voltage tester for operation in energy supply - robust, precise, maintenance-free.

- One-piece safety casing made of rubber, extremely voltage-proof, unbreakable dust- and waterproof
- Easy operation, clear indication
- Phase, phase sequence and continuity tester, RCD-tripping
- Reliable phase sequence test with fault detection, possible with gloves
- Without battery, maintenance-free lifelong
- CAT IV 1000 V






Approved safety concepts

The case of solid rubber encloses the measuring system and switching mechanism:

- Impact resistant, shockproof
- Dust- and waterproof
- Overvoltage protection

Exact, precise display



- 1. LED-triangle for phase sequence
- LCD indicator with big V for hazardous voltage, type of voltage and continuity
- Exact analog display, direct-display
 LED-signal for hazardous voltage between 50 V AC / 120 V DC

and for phase indication

Additional functions

- Reliable phase- and phase sequence test with new error detection for reliable indication, possible with gloves
- Continuity tester
- PR-type with additional load and vibration indication for tripping RCDs (Residual Current Device)
- PRA-type with additional load and acoustic signal for tripping RCDs (Residual Current Device)

Maintenace-free

The display of the voltage is supplied from the mains when checking.
Also for the additional functions the Prüfball does not need a battery.
The integrated Li-battery is charged with every voltage test.



Extensions for higher safety during test at overhead lines and busbars

Wide range of accessories

Accessories are not included in scope of delivery

- Bage
- Extensions for tests at overhead lines
- Plastic casing for extensionsTest prods for test objects difficult to
- access
 Insertion prods for underground cable
- Insertion prods for underground cable
 Adapter for test lines with
 4-mm-standard plug

Close contacts are well reached with flexible pin prods

Type	Article no.	Phase-/ phase sequence test	Continuity test	Additional load 30 mA-RCD- tripping	Vibration indication for load	Acoustic indication for load
SPB 500B 50-500 V	81411	-	-			
SPB 1000B 50-1000 V	81414	-	-			
SPB 500PR 50-500 V	81401		•	-	•	
SPB 1000PR 50-1000 V	81404	-	-	-	•	
SPB 500PRA 50-500 V	81402					•

Technical data

Two-pole voltage tester Prüfball SPB tested and certified by VDE in accordance with EN/IEC 61243-3 (VDE 0682 part 401)

Type / Nominal voltage

SPB 500B / PR / PRA 50 ... 500 V AC/DC SPB 1000B / PR 50 ... 1000 V AC/DC

Display range scale

 SPB 500B / PR / PRA
 20 ... 500 V AC/DC

 SPB 1000B / PR
 50 ... 1000 V AC/DC

Frequency

DC / 15...500 Hz

Voltage indication

High-impedance, direct reading: LCD-indicator, LED ≥ 50 V AC / 120 V DC moving-coil instrument, large 90°-scale 50 ... 500 V or 50 ... 1000 V, effective value accuracy cl 2,5: basic accuracy 2,5% + reading errors ⊕ low-impendance, switched additional load: vibration-indicator in the handgrip > 180 V (for PR) accousticsional > 57 dB interval (PRA)

Continuit

 Ω -symbol in LCD 0 ... 1 M Ω

Phase / Phase sequence / Polarity

LED- and LCD triangle ≥ 165 V for phase unipolar for phase sequence two-pole type of voltage + / - / ~ by LCD signs

nput resistance

 Direct:
 SPB 500PR/PRA:
 245 kΩ bei 500 V

 SPB 500B:
 245 kΩ bei 500 V

 SPB 1000PR:
 315 kΩ bei 1000 V

 SPB 1000B:
 315 kΩ bei 1000 V

 ⊕ switched:
 4,3...7 kΩ tripping of 30 mA-RCDs

Current peak value

Direct: < 3,5 mA ⊕ switched: < 300 mA at 1000 V

35 mA at 230 V - RCD-tripping

35 IIIA at 230 V - RCD-trip

120 s

Overvoltage category

CAT IV 500 V / CAT IV 1000 V

Surge voltage strength

19,2 kV case insulation to user12 kV circuit between test prods

Insulation test voltage

6 kV-unit inspection of case and line

Operating temperature

-15°C ... + 45°C Standards

EN/IEC 61243-3

Power supply

Maintenance-free - without battery, test functions voltage and acoustic are supplied from the mains, continuity, phase and phase sequence by Li-storage, refreshable

Casing

Line

Unbreakable silicone rubber, display cover made of indestructible polycarbonate

Protection category

IP 65, device can be used in moist environments

PUR sheated cable, 1000 V, 1m

Discourse (Missel

Dimensions / Weight

274 x 75 x 47 mm (display part) / 420 g



Prüfball SPB Digital

Precise display in casing made of rubber





500 V- or 1000 V-LCD available

The Prüfball SPB digital cotebines modern microcontroller applications with approved features of the analog Prüfball robust, precise and maintenance-free

- One-piece safety casing made of rubber, extremely voltage proof, unbreakable, dust- and waterproof
- Direct reading of all functions without pressed buttons
- Phase, phase sequence and continuity test,
- Additional load (RCD-tripping)
- Reliable phase sequence test by microcontroller analysis, possible with gloves
- Maintenance-free
- CAT IV 1000 V





Direct voltage indication without pressed buttons

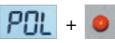
Clear indication

Reliable test by two display systems and connectible load:

- Bright LEDs and illuminated LCD
- High accuracy
- Additional load for tripping RCDs and to determine interference voltages



- 1. Bargraph
- 2. Large numerals and symbols for voltage AC/DC and resistance
- 3. LEDs
- 4. Indication of connected load
- 5. Arrows for phase sequence



LCD and LED indication when test prod applied to phase

Maintenace-free

The display is supplied from the mains while performing tests. The additional functions are powered by

a Longlife battery.



overhead lines and busbars

Approved safety concepts

The case encloses the measuring system and switching mechanism:

- Impact resistant, shockproof
- Dust- and waterproof
- Overvoltage protection
- Current-limiting safety components for CAT IV 1000 V
- Safe two-hand operation for the low-resistance test with special switches with large contact distance



Electrode shortening to avoid short circuits due to new protective cap

Wide range of accessories

Accessories are not included in scope of

- Extensions for tests at overhead lines
- Plastic sleeve for extensions
- Test prods for test objects difficult to
- Insertion prods for underground cable
- Adapter for test lines with 4-mm-standard plug



Туре	Article no.	Phase-/ phase sequence test	Continuity test	Additional load 30 mA-RCD- tripping	LCD value
SPB 500L 50-500 V	81422	-	•	•	
SPB 1000L 50-1000 V	81423	•	-	•	

Technical data

Two-pole voltage tester Prüfball SPB-L tested and certified by VDE in accordance with EN/IEC 61243-3 (VDE 0682 part 401)

Type / Nominal voltage

SPB 500L 50 ... 500 V AC/DC 50 ... 1000 V AC/DC **SPB 1000L**

Display range SPB 500L

24 ... 500 V AC/DC 24 ... 1000 V AC/DC **SPB 1000L**

Frequency

DC / 15...2000 Hz

Voltage indication

high-impedance, direct reading: LCD ≥ 50 V backlight

(accuracy 2,5 % + 5 digit)

symbol for connected load

0 - 1000 kΩ

Continuity

(resolution 50 k Ω +/- 150 k Ω)

Phase / Phase sequence / Polarity

capacitive, without accessible electrode arrows for phase sequence POL for phase single-pole tests possible with gloves voltage type - / ~

Input resistance

500L: 150 - 190 kΩ. direct: 1000L: 300 - 350 kΩ

 \bigoplus switched: 4,3...7 k Ω Current peak value

< 3,5 mA

⊕ switched: < 300 mA (35 mA at 230 V - RCD-tripping)

Overvoltage category CAT IV 500 V / CAT IV 1000 V

Surge voltage strength

19,2 kV case insulation to user

circuit between test prods: 8 kV, SPB 500L, 12 kV SPB 1000L

Insulation test

6 kV unit inspection of case and line

Operating temperature

-15°C ... + 45°C Standards

EN/IEC 61243-3

Power supply

maintenance-free - without battery, test functions voltage, phase sequence are

continuity by Li-Longlife battery

unbreakable silicone rubber, display cover made of indestructible polycarbonate

Protection category

IP 65, device can be used in moist environments

PUR sheated cable, 1000 V, 1m

Dimensions / Weight

274 x 75 x 47 mm (display part) / 415 g



Prüfball ZAP 350 Analog

Electricity meter tester with 350 W load



The Prüfball ZAP 350 is an extremely safe testing device for fast start-up tests at initial operation of electricity meters, combined with a high-quality voltage tester

- Direct indication of voltage up to 500 V
- Connectible load of 350 W for fast start-up tests of electricity meters
- Phase, phase sequence and continuity tester
- Thermal and overvoltage protection
- Without battery, maintenance-free lifelong



Integrated 350W-load for fast start-up tests at electricity meters

Universal testing device for meter installation and power suppliers

Five important functions combined in one device

- Electricity meter tester for all directly measuring electricity meters
- Voltage tester 50 500 V
- Phase tester
- Phase sequence tester
- Continuity and self-tester

Technology and safety

High-quality elements guarantee operation and safety under extreme conditions

- Solid rubber case, dust- and waterproof IP 65
- Overvoltage protection CAT IV
 Maintenance-free no battery required
- Secure two-hand tripping device for low resistive checks through special push button with wide contact gap in both handles
- Integrated thermo-switch to avoid overheating at multiple use
- Voltage monitoring as protection against mistakes in voltage ranges (phase/phase) during load tests

Exact, precise display

Reliable test by three display systems and connectible load:

- Direct indication by LCD indicator and LEDs at 50 V
- Direct indication of analog measuring system
- Direct indication of load with 350 W by load-LED 1,5 A
- High accuracy through moving-coil instrument class 2,5

Maintenace-free

The display of the voltage is supplied from the mains when checking.
Also for the additional functions the Prüfball does not need a battery.
The integrated Li-battery is charged with every voltage test.



ZAP - line

The patented special cable allows spacesaving and water-protected design

- Fast start-up test through high power
- No overheating of device or handles
- Enclosed casing without ventilation

Accessories

Accessories are not included in scope of delivery

- Bag of leather or artificial leather keeping the ZAP in the bag avoid bending the connection line
- Pin prod for tight contacts (see accessories for Prüfball SPB)



Flexible pin prods for tight contacts



Technical data

Electricity meter and voltage tester ZAP 350 according to EN/IEC 61243-3 with special cable in accordance with BG test report

Nominal voltage

50 ... 500 V AC/DC

20 ... 500 V AC/DC

Frequency

Display range

DC / 15...500 Hz

Voltage indication

High-impendance, direct reading: 1 LED and LCD-indicator ≥ 50 V,

T LED and LOD-Indicator ≥ 50 V, moving-coil instrument 50 ... 500 V Cl 2,5: basic accuracy 2,5 % + reading errors large 90°-scale, effective value display ⊕ low resistive connected: load LED 1,5 A

Continuity

 Ω -symbol in LCD 0 ... 1 M Ω automatic switch-over to voltage

Phase / Phase sequence

LED- and LCD-triangle ≥ 165 V for phase single-pole and for phase sequence two-pole

Input resistance

Direct (high-impendance) 245 k Ω

 \bigoplus switched load for start-up test 150 Ω

Current peak value

with connected load approx. 1,5 A / 230 V

On-time

120 s

Connectible load Approx. 350 W at 230 V

Overvoltage protection

Automatic switch-off of load at > 260 V

Overload protection

Thermo-switch, thermo-point at $> 70^{\circ}\text{C}$

Overvoltage category

CAT IV 300 V in accordance with IEC 60664-1 (VDE 0110)

Surge voltage strength

8 kV case insulation to user

6 kV circuit between test prods

Insulation test voltage

6 kV unit inspection of case and line

Operating temperature

-15°C ... + 45°C

Standards EN/IEC 61243-3

Power supply

Maintenance-free - without battery, test functions voltage, phase sequence and acoustic signal are supplied from the mains, continuity by Li-storage, refreshable

Casing

Unbreakable silicone rubber, display cover made of indestructible polycarbonate

Protection category

IP 65, device can be used in moist environments

Patented thermo-line Ø 10 mm / 1,8 m, twin insulated, PA-thermo protection meshwork

Dimensions / Weight

274 x 75 x 47 mm (display part) / 515 g



Electricity meter tester with 350 W or 1050 W load



The Prüfball ZAP digital is an extremely safe testing device for fast start-up tests at initial operation of electricity meters, combined with a high-quality voltage tester.

- Direct indication of voltages up to 500 V
- Connectible load of 350 or 1050 W for fast start-up tests
- Phase, phase sequence and continuity tester
- Thermal and overvoltage protection
- Without battery, maintenance-free lifelong

Universal testing device for meter installation and power suppliers

Five important functions combined in one

- Electricity meter tester for all directly measuring electricity meters
- Voltage tester 50 ... 500 V
- Phase tester Phase sequence tester
- Continuity and self-tester

Exact, precise display

Reliable test by two display systems and connectible load:

- Direct indication by LEDs and LCD at 50 V
- Connection of start-up load
- Clear indication of load

High accuracy



- 1. Bargraph
- 2. Large numerals and symbols for voltage AC/DC and resistance
- 3. Light diodes
- 4. Indication of connected load
- 5. Arrow for phase sequence Indication if one test prod is applied to



LCD and LED indication when connecting phase to one electrode

Technology and safety

High-quality elements guarantee operation and safety under extreme conditions

- Solid rubber case, dust- and waterproof IP 65
- Overvoltage protection CAT IV Maintenance-free - no battery required
- Secure two-hand tripping device for low resistive checks through special push button with wide contact gap in both handles
- Thermo-switch to avoid overheating at multiple use
- Voltage monitoring as protection against mistakes in voltage ranges (phase/phase) during load tests

Maintenance-free

The display of the voltage is supplied from the mains when checking. The additional functions are powered by a Longlife battery.



Integrated load up to 1050 W for fast start-up of electricity meters.


The patented special cable allows space-saving and water-protected design

- · Fast start-up through high capacity
- No overheating of device or handles
- Enclosed casing without ventilation



Accessories are not included in scope of

- Bag of leather or artificial leather Keeping the ZAP in the bag avoid bending the connection lead
- Pin prod for tight contacts (see accessories for Prüfball SPB)



Technical data

Electricity meter and voltage tester ZAP 350L according to EN/IEC 61243-3 with special cable in accordance with BG test report

4.6 A / 230 V

Nominal voltage 50 ... 500 V AC/DC Display range 50 ... 500 V AC/DC Frequency

Voltage indication

0...2000 Hz

High-impedance, direct reading: LED ≥ 50 V ~ and ≥ 120 V + -LCD ≥ 50 V backlighted

(accuracy 2,5 % + 5 Digit) ⊕ low resistive switched: additional display symbol for connected load

 $0 \dots 1000 \ k\Omega$ (resolution 50 k Ω +/- 150 k Ω)

Phase / Phase sequence / Polarity

Capacitive, without accessible electrode arrows for phase sequence

POL for phase single-pole tests possible with gloves voltage type - / ~

Input resistance

Direct (high-impedance) approx. 150 - 190 k Ω \bigcap switched: (start-up test) 150 Ω

Direct: < 3,5 mA

Current peak value ⊕ switched: 1,5 A / 230 V

Connectible load

Approx. 350 W at 230 V approx. 1050 W at 230 V

Overvoltage protection

Automatic switch-off of load at > 260 V

Overload protection

Thermo-switch, thermo-point at approx 70°C

Overvoltage category

CAT IV 500V according to IEC 60664-1 (VDE 0110)

Surge voltage strength

12 kV case insulation to user 8 kV circuit between test prods

Insulation test voltage

6 kV unit inspection of case and line

Operating temperature

-15°C ... + 45°C

Standards EN/IEC 61243-3

Power supply

Maintenance-free - without battery, test functions voltage, phase sequence is supplied from the mains, continuity by Li-accu with automatic charging function

Unbreakable silicone rubber,

display cover made of indestructible polycarbonate

Protection category

IP 65, device can be used in moist environments

Patented thermo-line Ø 10 mm / 1,8 m $\,$

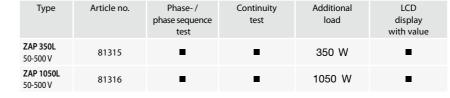
720 g

twin insulated, PA-thermo protection meshwork

Dimensions / Weight

274 x 75 x 47 mm (display part) / 510 g





Accessories Prüfball SPB / ZAP



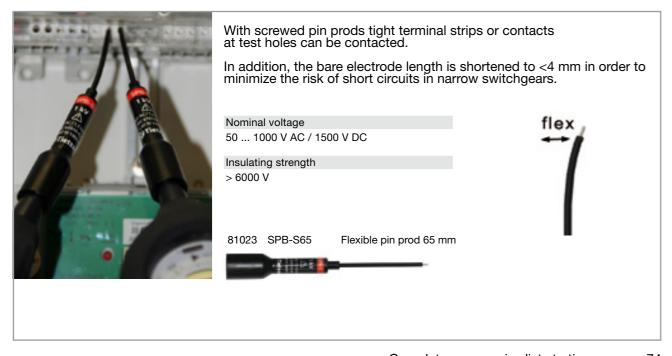
The Prüfball SPB and ZAP is equipped with a thread for fast and safe extension with test probes.

With the test probes, the Prüfball can be used perfectly and safely in various applications.


Extensions




Flexible pin prods



Adapter and accessories



Bags and storage



MultiSafe DSP 4

Precise indication up to 1200 V AC / 1500 V DC





DSP 4-F with push button F for: phase sequence tests in ungrounded mains, frequency measurement or data hold



DSP 4ST - Slide tip with adjustable electrode length to 4 mm or 16 mm

The MultiSafe DSP 4 is a safe testing device for all applications in power engineering easy handling, precise, reliable.

- Precise indication of voltage from 1 V up to 1200 V AC 30 mV up to 1500 V DC
- Phase and phase sequence tests (possible with gloves) continuity tester 1 k Ω up to 2000 k Ω
- Highest degree of safety provided by protective resistors in both test prods
- Easy operation large illuminated display





Many test-functions

Fast and safe measuring and testing of:

- Direct and alternating voltage
- Resistance / continuity
- Polarity Phase
- Phase sequence grounded DSP 4-F additionally:
- Phase sequence test ungrounded for IT mains
- Frequency measurement

Easy operation

Fully automated test procedures obviate operating errors:

- At 24 V the MultiSafe switches on, or from continuity over to voltage testing
- Automatic selection of correct measurement range
- Indication of voltage and polarity Self-test per keypress
- Hold-function

Three readout systems

Unambiguous and rapid recognition of function and result:

- Round red flares for voltage, green square symbol for resistance and two red triangles for phase sequence.
- The display shows precise values in V
- or $k\Omega$ as well as voltage type and polarity An acoustic signal indicates continuity up to $10 \text{ k}\Omega$

Robust design

Type

1 - 1200 V AC

0,03 - 1500 V DC

1 - 1200 V AC 84403 0,03 - 1500 V DC DSP 4ST 1 - 1200 V AC 0,03 - 1500 V DC

DSP 4

DSP 4F

DSP 4FST 1 - 1200 V AC

0,03 - 1500 V DC

High-quality elements guarantee function and safety under extreme conditions:

- Impact resistant plastic casing and break-proof display cover
- Dust- and waterproof (IP 65, approved for operation in outdoor areas)
- Spring-mounted test contacts
- Twin insulated PUR sheated cable

Article

no.

84402

84406

Phase-/phase

seauence

test

Phase sequence

test for IT power

Continuity



Highest level of safety

- · Protective resistors located directly behind both test electrodes protect user and device especially against dangerous voltage peaks and energy from external sources
- Clear LED indication of hazardous voltages > 50 V AC / 120 V DC, which works without battery
- The MultiSafe has been tested and certified by VDE

Phase sequence test

- Exact phase sequence test in grounded mains from 165 V up to 1200 V / 50 Hz by microcontroller analysis.
- The phase sequence test is possible with gloves.

DSP 4-F additionally:

 New measuring principle for phase sequence tests works also in unearthed mains, applicable for IT mains

Safety accessories

Accessories are not included in scope of delivery

 Pin prod. adapter and extensions (page 30)



Additional load

30 mA-RCD-

trippina

Display range 1 V ... 1200 V AC 0,03 V ... 1500 V DC

Frequency

Nominal voltage

Technical data

Two-pole voltage tester

MultiSafe DSP 4 / DSP 4-F tested and

certified by VDE in accordance with EN/IEC 61243-3 (VDE 0682 part 401)

15 Hz ... 10 kHz < 500 V, 15 Hz ... 4 kHz > 500 V

24 ... 1000 V AC / 1500 V DC (according to VDE: automatic switch on/over at ≥ 24 V)

Indication of voltage/phase/phase sequence

4 LEDs for voltage, continuity, phase sequence LCD digital indication, backlighted 7-segment display, 2 lines, 0 ... 1999 digit

Measuring ranges - voltage

AC: 1,099,9/1001200 V	(1,5% + 3 D)
(TRMS 151800 Hz)	
151200 V	(15% + 3 D)
(sineff >1,84/10 kHz:)	

DC: 0,03...8,99/9,0...99,9/100...1500 V (1,5% + 3 D)

Indication of resistance/continuity/diodes

Green LED for continuity up to 1999 $k\Omega$ and diodes, LCD 3½-digit for kΩ-measurement value buzzer < 10 k0

Measuring range - resistance

(5 % + 3 D) 0 1999 kO Measuring ranges - frequency

Only DSP 4-F: 15 ... 1999 Hz, 2,00 ... 10,00 kHz

Input resistance

412 k Ω at 50 V / 50 Hz 311 k Ω at 1000 V AC, 720 k Ω at 1000 V DC

protective resistors directly behind both test electrodes

Current peak value 3,2 mA at 1000 V

Overvoltage category CAT IV 600 V / CAT III 1000 V

in accordance with IEC 60664-1 (VDE 0110)

- >12 kV case insulation to user
- > 8 kV circuit between test prods Insulation test voltage

6 kV unit inspection of case and line

Operating temperature

-15°C ... + 45°C

DSP 4/DSP 4-F: EN/IEC 61243-3 (VDE 0682 Teil 401) DSP 4ST: additionally according to UK HSE GS38 DSP 4UL: UL 61010-1, 3rd Edition CAN/CSA-C22.2 No. 61010-1. 3rd Edition

Power supply

9 V-block IEC 6LR61 / 6LF22 / 6LP3146 energysaving circuit, automatic switch-off after 30 s without measuring, multi-stage battery indicator

ABS, display cover PC impact resistant, test electrodes spring-mounted Protection category

IP 65, device can be used in moist environments

PLIR sheated cable 1000 V 1 m

with protective cap for electrodes

Dimensions / Weight

240 x 62 x 39 mm (display part) / 270 g

MultiSafe DSP 5

Highest precision and safety up to 1200 V AC / 1500 V DC





DSP 5ST - Slide tip with adjustable electrode length 4 mm / 16 mm



Colour change of the LCD lighting during voltage

Der MultiSafe DSP 5 is a safe testing device for all applications in power engineering - easy handling, high-precision, multifunctional and reliable.

- Precise indication of voltage from 150 mV up to 1200 V AC 30 mV up to 1500 V DC
- Extended measuring range for low- and battery-voltage up to 19,99 V
- Phase, phase sequence tester (possible with gloves)
- Fast continuity test $0,01~k\Omega$ up to $1000~k\Omega$
- Easy operation, large illuminated display with two colour display
- Additional load to determine interference voltages and RCD-tripping (not DSP 5B)





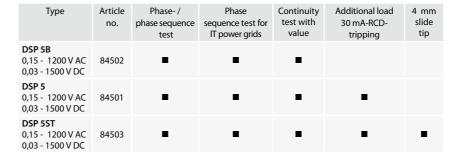
Many functions

Fast and safe measuring and testing of:

- Direct and alternating voltage (TRMS)
- Resistance / continuity Polarity
- Phase
- Phase sequence grounded from 165 up to 1200 V / 50 Hz
- Phase sequence ungrounded (IT power grids)
- Frequency measurement
- Monitored additional load / RCD-tripping (push button on the back)
- Additional load for start-up tests of electronic electricity meters*
- Front spot lightning
- Integrated self-test by buttonpress
- One-hand operation for testing sockets
- Adjustable electrode length* Belt clip for easy transport
- * Type-dependent, see table



Spotlight and illuminated LCD for dark environments





extremely robust for use in all weather conditions

Highest level of safety

- Large protective resistors protect the user and device especially against dangerous voltage peaks and energy from external sources, CAT IV 1000 V.
- Large two-colour display for hazardous voltages > 50 V AC / 120 V DC, and LED-warning which works without battery
- The MultiSafe has been tested and certified by VDE



One-hand operation for testing sockets

Safety accessories

Accessories are not included in scope of delivery

- Pin prods for measuring points that are difficult to reach
- Adapter for test lines with 4 mm plug
- Extensions for overhead lines

Technical data

Two-pole voltage- and continuity tester MultiSafe DSP 5 / DSP 5B / DSP 5ST tested and certified by VDE in accordance with EN/IEC 61243-3 (VDE 0682 part 401)

Nominal voltage

12 ... 1000 V AC / 1200 V DC 12 ... 1000 V AC / 1500 V DC DSP 5 / DSP 5ST DSP 5B (according to VDE: automatic switch on / over >12 V and additional load up to max. 1200 V AC / DC)

0,15 V ... 1200 V AC 0,03 V ... 1500 V DC

Frequency

15 Hz ... 10 kHz < 500 V, 15 Hz ... 2 kHz > 500 V

Indication of voltage/phase/phase sequence

Red LED for voltage, green for continuity, yellow for phase sequence, LC dispaly, two color backlighted 7-segment-letters, 2 lines, 0 ... 1999 Digit

Measuring ranges - voltage

AC: 0,10...19,99/20,0...99,9/100...1200 V

Indication of resistance/continuity/diodes

TRMS 15... 500 Hz (1.5% + 3 D) sineff > 500 Hz (15% + 3 D)

DC: 0,01...19,99/20,0...99,9/100...1500 (1,5% + 3 D)

Green LED for continuity up to 1000 $k\Omega$

and diodes, LCD 3½-digit for kΩ-measurement value, buzzer \leq 10,00 k Ω Measuring range - resistance

0,01 ... 1000 kΩ

(5 % + 4 D) Measuring ranges - frequency

15,0 ... 99,9 Hz / 100 ... 9999 Hz

412 kΩ at 50 V / 50 Hz 200 kΩ at 1000 V AC, 720 kΩ at 1000 V DC

Current peak value

5 mA at 1000 V direct < 300 mA at 1000 V switched (not for DSP 5B)

On-time ton / recover-time toff

at 230 V / 400 V unlimited 2 min t_{on} / 2 min t_{off} at U_N

Overvoltage category

CAT IV 1000 V

in accordance with IEC 60664-1 (VDE 0110)

Surge voltage strength

>19,2 kV case insulation to user

>12 kV circuit between test prods

Insulation test voltage

6 kV unit inspection of case and line

Operating temperature

-15°C ... + 55°C

Power supply

2 x 1,5 V AAA energy- saving circuit, automatic switch-off after 30 s without measuring multi-stage battery indicator

Standards

DSP 5B / DSP 5: EN/IEC 61243-3 (VDE 0682 Teil 401) DSP 5ST: in addition to UK HSE GS38

ABS-PC/ TPE, display cover PC impact resistant, handgrip to clip in, belt clip

Protection category

IP 65, device can be used in moist environments

Connection line

PUR sheated cable, 1000 V, 1 m, with protective cap Repeated inspection / calibration

Recommended every 6 years

Dimensions / Weight

275 x 89 x 35 mm (handgrip and display part) 275 x 60 x 35 mm (display part)



Compact and maintenance-free voltage tester



The ProfiSafe LSP 4 is an particularly managable and safe tester without battery, maintenance-free and environmentally friendly

- Voltage indication from 12 V up to 690 V AC / DC
- backlighted LCD
- Phase, phase sequence and continuity test
- Reliable phase sequence test by microcontroller analysis, test possible with gloves
- limited test current without FI / RCD tripping
- Without battery, maintenance-free lifelong



Five test functions

Fast and safe testing of:

- Direct and alternating current
- Continuity
- Polarity Phase
- Phase sequence

Highest level of safety

With CAT IV / 600 V, the device is in the highest overvoltage category, and can be used in all areas of energy engineering. The ProfiSafe has been tested and certified by VDE.

Clear signals

Unambiguous and rapid recognition:

- Red round LED warns against hazardous voltages
- Green square symbol for continuity
- Backlighted display for all functions

Maintenance-free

Lifelong indication of continuity, phase and phase sequence - function without battery

- Voltage tests can always be performed power supply from the mains
- Without battery, maintenance-free lifelong environmentally friendly
- Power supply for continuity, phase and phase sequence from highperformance accu
- Accu is charged automatically during voltage tests



High-quality elements guarantee function and safety under extreme conditions:

- Impact resistant plastic casing
- Dust- and waterproof (IP 65, approved for operation in outdoor areas)
- Spring-mounted test contacts
- Twin insulated PUR sheated cable

Accessories

Accessories are not included in scope of delivery

- Extensions
- Flexible pin prods
- Adapter
- Bags





Technical data

Two-pole voltage tester ProfiSafe LSP 4B / 4L tested and certified by VDE in accordance with EN/IEC 61243-3 (VDE 0682 part 401)

Nominal voltage range

12 ... 690 V AC / DC

Display range

DC: 12 ... 690 V (± 3 % + 4 D) AC: 12 ... 690 V (± 3 % + 4 D)

DC / 15... 500 Hz

Continuity test

 $0 \dots 1 \ M\Omega$ by green LED

Input resistance

Approx. 167 kΩ AC / DC at 690 V approx. 200 kΩ AC / DC at 50 V

Current peak value Is

4,2 mA at 690 V AC / DC

On-time

TB., 30 s at 690 V RT_{off} max. 240 s (recovery time)

Display

Red LED for voltage ≥ 50 V AC / 120 V DC green LED for continuity 0 ... 1000 $k\Omega$ LCD with backlight measuring rate 2/s

Power supply

Maintenance-free - without battery voltage tests from the mains functions continuity / phase / phase sequence by integrated Li-accu

Overvoltage category

CAT IV 600 V / CAT III 690 V

Surge voltage strength

> 12 kV case insulation to user > 8 kV circuit between test electrodes

Insulation test voltage

6 kV unit inspection of case and line

Operating temperatures -15°C ... + 45°C

Casing

Impact resistant, dust proof ABS plastic casing display cover made of polycarbonate

Protection category

IP 65

Connecting line

PUR sheated cable, 1000 V, 1 m with protective cap for electrodes

Standards

IEC 61243-3:2009 DIN-EN 61243-3:2011

EMV requirements DIN-EN 61326

Dimensions / Weigth

231 x 48 x 37 mm (display part) / 170 g

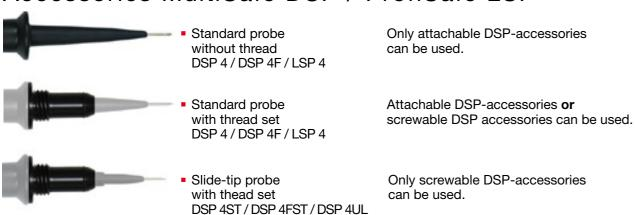


Туре	Article no.	Phase-/pha- se sequence test	Continuity test	Additional load 30 mA-RCD- tripping	LCD value
LSP 4L 12 - 690 V	85422	•	•		-

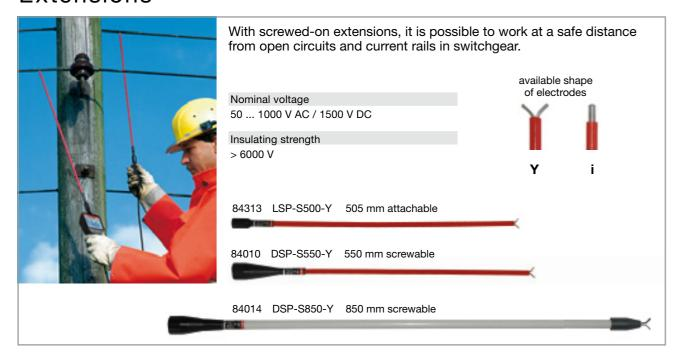


Voltage tester up to 1 kV


Accessories MultiSafe DSP / ProfiSafe LSP



Extensions



Flexible pin prods



Complete accessories list starting on page 74

Adapter and accessories




Bags and storage



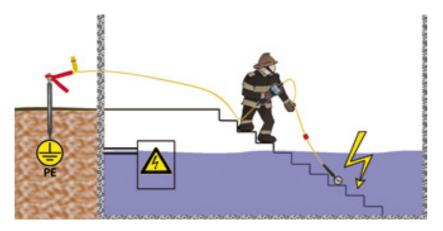
MultiSafe DSP-HW 2

Voltage warner for flooded cellars or maintenance shafts



Flooded electrical installations, such as house connections or feed-in of solar systems, can cause life-threatening voltage in the water. As soon as the safety elements are flooded, they cannot provide protection any longer. The MultiSafe DSP-HW 2 warns the user of voltage in the water before working or inserting pumps.

- easy and fast testing for electrical hazards in the water
- versatile compact safe
- easy to use, also suitable for electrical amateurs
- clear signals by red and green LEDs
- integrated self-test to check the function and ground connection
- · meets the new regulations of the professional association



Application

Compact, easy-to-use voltage tester for:

- Testing of flooded basements and flooded electrical systems
- Checking stair railings and objects protruding into the water
- Testing of flooded maintenance shafts
- Testing when inserting pumps
- Testing residual water



Testing of stair rails that protrude into the water

User qualification

"Electrical laymen" may also use the voltage warning device if they are authorized to use it.

This is done through product training. The training documents are provided by the manufacturer. Authorization is given after the training by the responsible manager on site, e.g. an extinguishing group leader.



The ball electrode probes voltage in the water from a safe distance

Safety

- constant self-monitoring of electronics and software
- · meets the requirements of the professional association GS-ET-43 "Principles for the testing and certification of two-pole voltage detectors for flooded areas Edition: 2021-03"
- meets the requirements of the accident prevention regulation fire brigades GUV-V C53 (Germany)

Article no. Type	Voltage tester DSP-HW 2 with 30 m cable with clamp	Screw on clamp	Bag	Earthing spike
81347 DSP-HW 2	-			
81348 SET DSP-HW 2	-	•	•	•

- voltage warning by red LEDs and indication of no voltage by green LEDs
- digital voltage display with illuminated LCD up to 1000 V AC / 1500 V DC
- Integrated self-test for checking the display, battery, connecting cable and earth connection
- battery operated, multi-stage battery indicator
- waterproof plastic housing



Display with bright LEDs and two-color LCD



through clamp with strain relief

Training demo box

The demo box enables easy implementation of the practical training with the DSP-HW 2 (not included in the scope of delivery).

- contactelectrode
- connection cable with personal protection plug for safe connection



Accessories

This accessory is only included in the set

- bag for device and accessories
- screw clamp for contacting masts



500 mm extension (not in the set)

for testing flooded electrical systems

Two-pole voltage tester MultiSafe DSP-HW 2

Technical data

Nominal voltage range 12 ... 1000 V AC / 1500 V DC

DC: 12 ... 1000 V (± 3 % + 4 D)

AC: 12 ... 1500 V (± 3 % + 4 D)

Display range

Frequency

ca. 445 kΩ

DC / 15... 500 Hz

Input resistance

Current peak value Is 3,4 mA at 1000 V AC / DC

measuring rate 2/s

Overvoltage category

Surge voltage strength

Insulation test voltage

Operating temperatures -15°C ... + 55°C

IP 65

CAT IV 600 V / CAT III 1000 V

> 12 kV case insulation to user

> 8 kV circuit between test electrodes

6 kV unit inspection of case and 30 m cable

Impact resistant, dust proof ABS plastic casing

display cover made of polycarbonate

30 m PUR sheated cable, 1000 V

with insulated earth clamp and safety rope


Power supply

TR_{on} 120 s at 1000 V AC / 1500 V DC RT_{off} max. 240 s (recovery time)

2 red LEDs for voltage ≥ 25 V AC / 40 V DC 2 green LEDs for absence ot voltage LCD digital display, with backlight white / red

9 V battery (6LR61) - multi-stage battery indicator





Earth connection, e.g. with earthing spike

- demobox for water



Safe training with the demo box

accident prevention regulation fire brigades GUV-V C5
DIN VDE 0100-410 (IEC 60364-4-41) "Protection for safety - Protection against electric shock" for voltage limits

professional association "voltage tester water" GS-ET-43

"Principles for the testing and certification of two-pole

voltage detectors for flooded areas" Edition: 2021-03

EMV requirements						
DIN-EN 61326						
Dimensions / W	eight					
DSP-HW 2 Set with bag	330 x 200 x 240 mm / 2,5 kg 370 x 200 x 260 mm / 4.2 kg					

Prüfball SPB-UB-S for subways

Voltage testing on railways with a third rail and installations



The SPB 1000L-UB-S with its accessories makes voltage testing on third rail installations fast and safe.

- One-piece safety casing made of rubber, extremely impact resistant, dust- and waterproof
- Highest safety against surge voltage CAT IV, 1000 V
- Additional load to determine interference voltage
- Integrated self-test by green LED and LCD
- very easy to read in dark environments
- Extension and magnet for easy testing at third rails

Field of application:

Due to the modular design, the SPB-UB can be adapted to different areas of application for testing.

The extension allows greater safety distances to the side busbar.

With the magnet, the grounded side can be firmly connected. The user can focus better on the voltage test.

Clear display


Reliable test with two display systems and switchable load:

- bright LEDs and illuminated LCD
- high accuracy
- switchable low-impedance load for the detection of interference voltages




Highest level of safety

- CAT IV 1000 V VDE certificated
- integrated self-test for checking function and earth connection
- Extension with ring-shaped electrode for always safe contact with the busbar



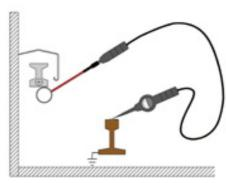
Check on side busbars with extension and magnet

The extension increases the safety distance to the side busbar and the magnet allows the fixed connection to the grounded rail.



Check on side busbars with extension

The extension ensures a greater safety distance to the busbar. With the test electrode, the rail is touched by hand.



Check without accessories

Without accessories, the SPB-UB can be used as a universal and safe voltage tester up to 1000 V AC / DC.



Technical data SPB 1000L-UB-S

Nominal voltage

50 –1000 V AC / DC indication up to 1500 V DC

Display range

LED \geq 50 V AC / 120 V DC LCD ≥ 50 V backlighted accuracy 2,5 % + 5 Digit

Checking function and earth connection Display by LCD and green LED

Adittional load

Switch for 7kΩ load

LCD symbol as load indication

unbreakable silicone rubber, display cover made of indestructible polycarbonate

Earth connection

sheated cable, 1000 V AC / 1500 V DC, 1m

Insulated stainless steel tube, attachable, O-formed, 400 mm / 500 mm, screwable magnet for rail

Dimensions / Weight

274 x 75 x 47 mm / 400 g (basic unit)

Accessories

Accessories are not included in scope of

- Extensions with ring electrode for testing on covered busbars, length 400 mm / 500 mm
- Bag for device, extension and magnet



Туре	Article no.	Self-test with green LED	Single pole voltage warning	Additional load, to determine interference voltage	Extension	Magnet for rail	Bag
SPB 1000L-UB-S 50 - 1000 V	81391	•	•	•			
SPB-S-400-O	81094				400 mm, screwable		
SPB-S-500-O	81093				500 mm, screwable		
SPB-S-MA	81095					screwable	
HS5-KLT	84333						-



CAT IV 1000 V





Type overview telescope voltage tester 1 up to 36 kV

TT 1



Telescopic voltage tester for testing on trams.

TT 3



Telescope voltage tester for testing on suburban trains up to 3 kV.

	S	М	L	XL	
Nominal voltage range		50 - 1000 V AC 50 - 1500 V DC			
Voltage warning LED red / green		•			
LCD-backlighted red / green					
360° LED indication red / green					
Response voltage (red / green change)		250) V *		
Voltage indication with value			•		
Acoustic voltage warning					
Integrated self-test		ı			
Frequency indication		ı	ľ		
Telescope / max. test height	1,30 m	1,61 m	1,61 m	2,10 m	
Test height up to approx.	6,2 m	6,2 m	8,2 m	10 m	
Telescopic tube	6-part	4-part	6-part	6-part	
Weight	4,1 kg	3,5 kg	4,5 kg	5,5 kg	
Voltage test	con		olar line against e	arth	
Ground connection by			railfoot clamp rsal clamp		
Power supply		Battery 6	x AA 1,5V		
Article number without additional load	89370	89371	89372	89373	
Article number with additional load	89374	89375	89376	89377	
Page		4	0		

50 - 3000 V AC 50 - 3000 V DC					
		•			
	•	•			
		•			
	400	V *			
	•	•			
1,35 m	1,65 m	1,65 m	2,14 m		
6,2 m	6,2 m	8,2 m	10 m		
6-part	4-part	6-part	6-part		
4,1 kg	3,5 kg	4,5 kg	5,5 kg		
con	bipotact overhead	olar Iine against e	arth		
		ailfoot clamp rsal clamp			
	Battery 6	x AA 1,5V			
89380	89381	89382	89383		
not available					
	comparable t	o TT 1 40)		

TT 36



Telescopic voltage tester for testing on railways and switchgear up to 36 kV.

TT - FL

Telescopic voltage tester for testing on overhead lines for low voltage and on trolley buses. medium voltage.



S	M	L	XL				
50 - 36000 V AC 50 - 36000 V DC							
		•					
	•						
	120	0 V *					
	•						
	•						
	•						
1,43 m	1,74 m	1,74 m	2,23 m				
6,2 m	6,2 m	8,2 m	10 m				
6-part	4-part	6-part	6-part				
4,1 kg	3,5 kg	4,5 kg	5,5 kg				
overhead	bipo I line / measur	olar ring point agai	nst earth				
		ailfoot clamp rsal clamp					
	Battery 6	x AA 1,5V					
89384	89385	89386	89387				
	not av	ailable					
	4	2					

L	XL	XL			
50 - 1000	V AC / DC	50 - 36000 V AC / DC			
		•			
50	V *	1200 V *			
00		12001			
		•			
1,61 m	2,10 m	2,23 m			
8,2 m	10 m	10 m			
6-part	6-part	6-part			
5,2 kg	6,2 kg	6,2 kg			
con	bipo tact overhead	olar line against earth			
		with earth spike			
	Battery 6	x AA 1,5V			
89344	89343	89397			
	not av	ailable			
	4	4			

S	М			
50 - 1000 V AC 50 - 1500 V DC				
	•			
50	V *			
	•			
	•			
•				
•	•			
1,35 m	1,65 m			
6,2 m	6,2 m			
6-part	4-part			
4 kg	3,5 kg			
for paired ov	rerhead lines			
	x AA 1,5V			
89357	89356			
	ailable			
4	b			

^{*} other response voltage from 50 V on on request

Transport length / max. test height XL

Telescope voltage tester for light rail systems



NEW

also available as a short version only 1.3 m for easy transport Test height up to 6.2 m

optionally with additional load for detection of residual and interference voltages

* Type-dependent


The MultiSafe DSP TT1 is a safe equipment for fast voltage testing at overhead lines of light rail systems.

- Precise indication of voltage up to 1000 V AC / 1500 V DC
- Testing height up to 6,2 m variable height adjustment
- Highest degree of safety provided by protective resistors within the test prod, maximum current below 3,2 mA
- Easy operation with one single push button, self-test for testing function, protective resistors and proper ground connection
- Interchangeable test line with magnet or clamp
- Additional load for detection of residual and interference voltages

Application

The MultiSafe TT 1 is a two-pole telescope voltage tester for voltages up to 1000 V AC / 1500 V DC.

It is particularly suitable to detect quickly and securely voltage at catenary lines of light rail systems.



Direct indication of voltage on the LCD and warning by LED and acoustic signal.

Easy operation

Easy test sequence in three steps:

- 1. Place the contact magnet on the grounded rail or screw the contact clamp on the rail foot
- 2. Perform the selftest
- 3. Pull out the telescope for length and insert the electrode into the overhead line

Three display systems

- LEDs red for voltage, green for standby and absence of voltage
- Display for voltage value, frequency as well as voltage type and polarity
- Acoustic signal for voltage > U_t

Robust design

- 4- / 6-part GRP-telescope tube with variable height adjustment
- Display part made of impact resistant
- Solid PUR hose cable with contact magnet or clamp, easily exchangeable

Accessories

Accessories are not included in scope of delivery

- Bag with ring bolt and shoulder belt
- Wall holder
- Robust aluminum frame case the XL size is

recommended only for use above 8 m.

• S = 1,31 / 6,20 m

• M = 1,61/6,20 m



Technical data

MultiSafe TT 1, telescope voltage tester for tram overhead lines

Nominal voltage range

50 ... 1000 V AC / 1500 V DC

Display range

30 ... 1000 V AC / 1500 V DC (5% + 5D)

DC / 15 ... 500 Hz

Response voltage U_t (change green / red)

240 V

Display 1. red LEDs for voltage $> U_t$

- green LED for standby / absence of voltage 2. two-line LCD with backlight for indication of voltage, frequency, type of voltage and
- battery status 3. acoustic signal > Ut

Testing function, grounding and protective resistors

Input resistance

Current peak value

Overvoltage category

Surge voltage strength

>19,2 kV case insulation to user

> 12 kV circuit between test prod and ground

–15°C ... + 55°C

Power supply

multi-stage battery indicator

Protection category

IP 65, device can be used in moist environments

Design

Two-pole voltage tester impact-resistant, dust-proof plastic housing with unbreakable display cover, 4- / 6- part telescope made of GRP with

with moulded resistor decade approx. 272 k Ω . PUR sheated cable with clamp or magnet

Display / function and test technology based on EN/IEC 61243-3 and 61243-2 Extension and telescopic tube in accordance with EN/IEC 61010-1, Surge voltage strength in

Dimensions / Weight

1300 (S) / 1610 (M/L) / 2100 (XL) x 120 x 110 mm run-out length up to 5,1(S/M) / 7,1(L) / 9(XL) m device with magnet approx. 3,5 kg - 5,5 kg device with clamp approx. 4,2 kg - 6,2 kg

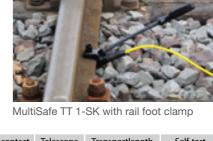


accordance with EN/IEC 60071



High-quality elements guarantee function

- plastic with break-proof display cover
- Dust- and waterproof



Complete self-test of device function and

contact with the rail within seconds

MultiSafe TT 1-MA with magnet

Туре	e Article no.		Earth contact	Telescope	Transportlength	Self-test
	without load	with load			max. test heigt	
TT 1S 50-1000 V	89370	89374	optionally	6-part	1,31 / 6,20 m	•
TT 1M 50-1000 V	89371	89375	magnet rail foot	4-part	1,61 / 6,20 m	•
TT 1L 50-1000 V	89372	89376	clamp universal	6-part	1,61 / 8,20 m	•
TT 1XL 50-1000 V	89373	89377	clamp	6-part	2,10 / 10,0 m	•

MultiSafe TT 36

Telescopic voltage tester for catenaries and switchgear up to 36 kV AC/DC



With the MultiSafe TT 36, voltages up to 36 kV against ground can be tested safely and quickly. The voltage level and frequency are displayed on the large display.

- For test heights up to 6,2 m, 8,2 m or 10 m variable height adjustment
- Precise indication of voltages up to 36 kV AC and DC
- Highest degree of safety provided by moulded protective resistor in the GRP-tube, surge voltage strength > 200 kV

Application

The MultiSafe TT 36 is a two-pole voltage tester for alternating and direct voltages up to 36 kV against ground. It is particularly suitable for quickly and reliably determining the voltages between the overhead line and the rail of railway systems and voltages in switchgears.



Test at a 36 kV compensation system

Design

High-quality elements guarantee function and safety:

- Telescope tube with variable height adjustment 6,2 / 8,2 m / 10 m test height Moulded resistor decade made of
- GRP-tube Water- and dust-proof display part
- in unbreakable housing Twin insulated line with universal clamp for secure grounding

Safety

- Surge voltage strength > 200 kV due to moulded protective resistors
- Integrated self-test to test the protective resistors, function and connection to earth
- Redundate test system with continuous self-monitoring for indicating the absence of voltage

Three display-systems

- LEDs red for voltage, green for standby and absence of voltage
- Display for voltage value, frequency as well as voltage type and polarity
- Acoustic signal for voltage > Ut



Test at a rail overhead line



Earthing to grounding cable or fixed ballpoint with universal clamp (TT 36UK)

Grounding with magnet or rail foot clamp

Accessories

Accessories are not included in scope of delivery

- Bag with ring bolt and shoulder belt
- Wall holder
- Robust case

Туре	Article no.	Earth contact	Telescope	Transportlength / max. test heigt	Self-test	LC display for voltage and frequenc
TT 36S 50-36000 V	89384	optionally	6-part	1,43 / 6,20 m	•	•
TT 36M 50-36000 V	89385	magnet rail foot	4-part	1,74 / 6,20 m	•	•
TT 36L 50-36000 V	89386	clamp universal	6-part	1,74 / 8,20 m	•	•
TT 36XL 50-36000 V	89387	clamp	6-part	2,23 / 10,0 m		-

S = 1,44 - 6,20 m• $M = 1.74 - 6.20 \,\mathrm{m}$ • L = 1,74 - 8,20 m XL = 2,23 - 10,0 m Due to its high weigh the XL size is recommended only for use above 8 m.

Transport length / max. test height XL

Four sizes of TT are available:

Technical data

MultiSafe TT 36, telescope voltage tester for rail overhead lines and switchgears

Nominal voltage range 50 ... 36000 V AC / DC Display range 40 ... 36000 V AC / DC (5 % + 5 D)

DC / 15 ... 200 Hz Response voltage Ut (change green / red)

1200 V (specify other values when ordering)

- 1. red LEDs for voltage $> U_t$
- green LED for standby / absence of voltage 2. two-line LCD with backlight for indication of voltage, frequency, type of voltage and battery status
- 3. acoustic signal > Ut

Testing function, grounding and protective resistors

Input resistance

Current peak value

< 0,5 mA at 36000 V AC/ DC

On-time

15 min

Overvoltage category

- high voltage tester

Surge voltage strength > 200 kV (test report available)

Operating temperature

-15°C ... + 55°C

Power supply

6 x AA 1,5 V multi-stage battery indicator

Protection category

IP 65, device can be used in moist environments

Two-pole voltage tester impact-resistant, dust-proof plastic housing with unbreakable display cover. 4- / 6- part telescope made of GRP with

with moulded resistor decade approx. 105 MΩ, PUR sheated cable with clamp or magnet

Standards

Display / function and test technology based on EN/IEC 61243-2 Extension and telescopic tube in accordance with EN/IEC 61010-1, Surge voltage strength in accordance with EN/IEC 60071

Dimensions / Weight

1430 (S) / 1740 (M/L) / 2230 (XL) x 120 x 110 mm run-out length up to 5,1(S/M) / 7,1(L) / 9(XL) m device with magnet approx. 3,5 kg - 5,5 kg device with clamp approx. 4,2 - 6,2 kg





MultiSafe TT 1FL / TT 36FL

Telescopic voltage tester for low and medium voltage overhead lines



The MultiSafe TT 1FL / TT 36FL is a very safe voltage tester for safe and fast testing of low and medium voltage overhead lines.

- best personal protection and highest safety by displaying AC and DC voltages from
- Precise indication of voltages up
- Self-test to check function, protective resistors and correct earthing connection on site
- time-saving test without working platform, e.g. in woodcut work in forest aisles
- no danger by climbing rotten masts

Application

The MultiSafe TT 1FL / TT 36FL is a twopole voltage tester for alternating and direct voltages up to 1000 V AC / 1500 V DC or 36 000 V AC / DC against ground. It is particularly suitable for determining the voltage on power overhead lines. By the ground reference on site testing is very safe and ideal for personal protection. The integrated self-test checks the grounding, the display and measurement technology. Without additional aids, tests up to 10 m height can be safely tested.

Test procedure

Simple test procedure in three steps:

- 1. Insert two earthing spikes with 2 m distance into the ground.
- 2. Connect the clamp to a earthing spike, contact the other earthing spike with the test electrode, and perform a function test.
- 3. Extend the telescope to length and attach the electrode to the overhead line.

Three display-systems

- LEDs red for voltage, green for standby and absence of voltage
- Display for voltage value, frequency as well as voltage type and polarity Acoustic signal for voltage > U_t

Set type	Article no.	Earth contact	Telescope	Transportlength / max. test heigt	Self-test	Including earth spike and bag
TT 1FL-L 50-1000 V	89344	Universal	6-part	1,61 / 8,2 m	•	-
TT 1FL-XL 50-1000 V	89343	clamp on	6-part	2,10 / 10 m	•	•
		earthing				
TT 36FL-XL 50-36000 V	89397	spike	6-part	2,19 / 10 m	-	-

Robust design

High-quality elements guarantee function and safety: • 6-part GRP-telescope tube with variable height adjustment Display part made of impact resistant plastic with break-proof display cover

 Dust- and waterproof Solid PUR hose cable with contact

Accessories

Accessories are not included in scope of delivery

 Bag with storage compartments for earthing spikes and shoulder belt

magnet or clamp, easily exchangeable



Earth connection with earthing spike and universal clamp



Check earth by second earth spike

Transport length / max. test height XL Two sizes of TT-FL

are available: • L = 1,74 - 8,20 m

■ XL = 2,19 - 10,0 m Due to its high weight, the XL size is

recommended only for use above 8 m.



Technical data

MultiSafe TT 1FL / TT 36FL

telescope voltage tester for overhead lines

Nominal voltage range

50 ... 1000 V AC / 1500 V DC 50 ... 36000 V AC / DC

30 ... 1000 V AC / 1500 V DC 50 ... 36000 V AC / DC

Frequency

DC / 15 ... 500 Hz DC / 15 ... 200 Hz Response voltage U_t (change green / red)

240 V

1. red LEDs for voltage > Ut

- green LED for standby / absence of voltage
- 2. two-line LCD with backlight for indication of voltage, frequency, type of voltage and battery status

Self-test

Testing function, grounding and protective resistors

< 0,5 mA at 36 kV

105 MΩ

Current peak value 3,2 mA at 1000 V AC/ DC

- high voltage tester CAT IV

Surge voltage strength

- >19,2 kV case insulation to user
- > 12 kV circuit between test prod and ground

Operating temperature

-15°C ... + 55°C

Power supply 6 x AA 1,5 V

auto power off after 8 min. without voltage, multi-stage battery indicator

Protection category

IP 65, device can be used in moist environments

Two-pole voltage tester impact-resistant, dust-proof plastic housing with unbreakable display cover, 6- part telescope made of GRP with with moulded

resistor decade approx. 272 k Ω / 105 M Ω PUR sheated cable with clamp

Standards

Display / function and test technology based on EN/IEC 61243-3 and 61243-2 Extension and telescopic tube in accordance with EN/IEC 61010-1, Surge voltage strength in accordance with EN/IEC 60071

Dimensions / Weight

1610 (L) / 2100 (XL) 2190 (XL) x 120 x 110 mm run-out length up to 7,1(L) / 9(XL) m device with clamp approx. 5.2 kg (L) device with clamp approx. 6,2 kg (XL)



MultiSafe TT-OB

NEW

Telescopic Voltage Tester for Trolleybusses







- Clear voltage indication:
- 360°-LED-light strip red / green
- two colour LC-display
- acustic voltage warning

The MultiSafe TT OB is a safe equipment for quick voltage testing on overhead lines of trolleybusses.

Its compact design allows transport in the car and fast on-site use without any additional tools.

- Risk-free testing with safety distance
- Precise indication of voltage up to 1000 V AC / 1500 V DC
- Testing height up to 6,5 m variable height adjustment
- Ideal for emergency service and fire brigade
- Easy operation with one single push button, self-test for testing function, protective resistors
- Thanks to the telescopic system and removable crosstubes, it is quick and easy to store compactly



Catenary distances 600, 700 or 800 mm possible through different cross tubes

Application

The MultiSafe TT OB is a two-pole telescope voltage tester for overheadlines of trolleybuses. Through his telescope design, the absence of voltage can be detected quickly and safely from the ground without further aids. The protective resistors are cast unbridgeable in the transverse tubes

Easy operation

Easy test sequence in three steps:

- 1. Assembly of the crosstubes
- 2. Perform the self-test
- 3. Pull out the telescope for length and insert the electrodes into the overhead lines.



Clear indication of voltage by LCD, LED and acoustic signal.



Quick and easy installation of the crosstubes with bayonet locks



Variable test height up to 6,5 m and compact design thanks to telescope system in two sizes

Accessories

Accessories are not included in scope of delivery

Bag with ring bolt and shoulder belt



Transport length / max. test heigh

Two sizes of the TT-OB are available:

- S = 1,35 / 6,20 m
- M = 1.65 / 6.20 m



Technical data

MultiSafe TT-OB, telescope-voltage tester for overheadlines of trolley busses

Nominal voltage range

50 ... 1000 V AC / 1500 V DC

Display range

30 ... 1000 V AC / 1500 V DC (5 % + 5 D)

Frequency DC / 15 ... 500 Hz

Response voltage Ut (change green / red)

240 V

Display

- 1. red LEDs for voltage > Ut green LED for standby / absence of voltage
- 2. two-line LCD with backlight for indication of voltage, frequency, type of voltage and battery status
- 3. acoustic signal > Ut

Testing function, protective resistors

311 kO

Current peak value

3,2 mA bei 1000 V AC/ DC

Surge voltage strength

- >19,2 kV case insulation to user
- > 12 kV circuit between test prod and ground

Operating temperature

−15°C ... + 55°C Power supply

6 x AA 1.5 V

multi-stage battery indicator

Protection category

IP 65, device can be used in moist environments

Two-pole voltage tester impact resistant plastic housing with unbreakable display cover, 4- or 6- part telescope mdade of GRP, crosstubes with moulded resistor decade approx. 135 kΩ each, bayonet locks

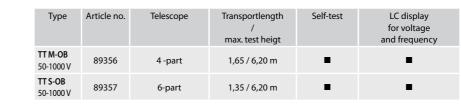
Standards

Display unit, function and test procedure EN/IEC 61243-3 and 61243-2 Extension and telescopic tube in accordance with EN/IEC 61010-1 Surge voltage strength in accordance with

Dimensions / Weight

TT-M-OB: 1650 x 120 x 110 mm; 3,50 kg TT-S-OB: 1350 x 120 x 110 mm; 4,00 kg run out length 5,1 m for test heights up to 6,2 m







Type overview high voltage tester up to 36 kV

MultiSafe HS 5



- Compact high voltage tester
- Ideal for narrow power stations
- Voltage tester for AC and DC

MultiSafe HS 11




- Universally applicableIdeal for all types of switchgearsVoltage tester for AC and DC

	HS 5	HS 5MA	HS 5UK
Nominal voltage range		50 - 5 000 V AC 50 - 7 000 V DC	
Voltage warning LED red / green		•	
LCD-backlighted red / green		-	
360° LED indication red / green			
Voltage indication with value		•	
Acoustic voltage warning		•	
Integrated self-test		•	
Frequency indication		•	
Test distance, handle - red limiting mark		190 mm	
Transportlength		550 mm	
Weight	0,54 kg	0,70 kg	1,30 kg
For grounded voltages			
For ungrounded voltages	-		
Ground connection by		Magnet	Universal clamp
For indoor installations		-	
For outdoor installations			
Power supply		Batterie 9V 6LR61	
Article number	89300	89331	89330
Page		52	

HS 11	HS 11MA	HS 11UK
	50 - 11 000 V AC 50 - 16 000 V DC	
	•	
	•	
	-	
	•	
	•	
	•	
	525 mm	
	1150 mm	
0,96 kg	0,80 kg	1,40 kg
	•	
	Magnet	Universal clamp
	•	
	-	
	Batterie 9V 6LR61	
89304	89305	89335
	54	

MultiSafe HS 36



- Wide measuring rangeLarge illuminated LCD
- Voltage tester for AC and DC

HS 36	HS 36C	HS 36B
	50 - 36 000 V AC 50 - 36 000 V DC	
•	•	•
•	•	•
•	•	•
•	•	•
•	•	•
•	•	•
•	•	•
860 mm	745 mm	860 mm
920 mm demountable	970 mm	1430 mm
4,10 kg	3,50 kg	3,70 kg
•	•	•
	Universal clamp	
•	•	
•	•	•
	Batterie 6 x AA 1,5V	
89308	89353	89346
56	56	56

MultiSafe HS 5

Two-pole high voltage tester up to 5 kV AC / 7 kV DC





Indication of absence of voltage



Colour change of the display at voltage

The MultiSafe HS 5 is a two-pole high voltage tester with LED signals and precise indication of voltage level and

- Precise indication of voltage up to 5 kV AC / 7 kV DC
- Highest degree of safety provided by moulded protective resistors within the GRP-tube
- Surge voltage strength >100 kV
- Self-test for checking protective resistors and function



The MultiSafe HS 5 is a compact two-pole voltage tester for alternating voltages up to 5 kV and direct voltages up to 7 kV. It is particularly suitable to detect voltage quickly and securely at capacitor banks and links of converters, etc. Voltage level, polarity and frequency are indicated by several systems.

Safety

- Surge voltage strength > 100 kV due to moulded protective resistors
- Integrated self-test to test the protective resistors, function and connection to earth (for HS 5M / HS 5UK)
- Redundate test system with continuous self-monitoring for indicating the absence of voltage

Easy operation

The one-button operation faciliates the application. The result is clearly indicated on the display and by LEDs.

Three display systems

- · LEDs red for voltage, green for standby and absence of voltage
- Display for voltage value, frequency as well as voltage type and polarity
- Acoustic signal for voltage > U₊ = 50 V

Robust design

High-quality elements guarantee function and safety under extreme conditions:

- Impact resistant plastic casing with
- break-proof display cover Twin insulated PUR sheated cable
- High voltage probes made of glass fibre-reinforced plastic with moulded resistor decade

Types



HS 5M with magnet and HS 5UK with universal clamp for fixed connection to ground potential.

Accessories

Accessories are not included in scope of delivery

 Various test electrodes page 88 Standard electrode-i round for busbars and test holes





Bag with shoulder strap



Solid case with aluminum frame

Туре	Article no.	Integrated self-test	Earth contact	For grounded voltage	For ungrounded voltage	For indoor installations	For outdoor installations
HS 5 50 - 5 000 V AC 50 - 7 000 V DC	89300	•	-	-	•	-	
HS 5MA 50 - 5 000 V AC 50 - 7 000 V DC	89331	•	Magnet	-		•	
HS 5UK 50 - 5 000 V AC 50 - 7 000 V DC	89330	•	Universal clamp	-		-	

Technical data

Two-pole high voltage tester MultiSafe HS 5

Nominal voltage range

50 ... 5000 V AC / 7000 V DC

Display range

6 ... 5000 V AC / 7000 V DC

Frequency range

DC / 15 ... 1000 Hz

Input resistance 4,73 MΩ

Current peak value

1,5 mA at 7000 V DC

Surge voltage strength

> 100 kV (test report available)

Indicator group

Response voltage U_t (change green / red)

50 V Display

- Red LEDs for voltage > Ut
 green LED for standby / absence of voltage
- 2. Two-line LCD with backlight white / red for indication of voltage, frequency, type of voltage and battery status
- 3. Acoustic signal > Ut

Measurement ranges / Accuracy

50 ... 1000 V DC ± 2,5% + 5 Digits 50 ... 1000 V AC ± 5% + 10 Digits ... 7,00 kV DC ± 2,5% + 5 Digits

.. 5,00 kV AC ± 5% + 10 Digits

15 min, Auto-off-function at absence of voltage

Construction

Only for indoor installations

Operating temperature

– 15°C ... + 55°C

Self-test

Testing function and protective resistors obligatory before indication of measurement results

Power supply

9 V-Block IEC 6LR61 / 6LF22 / 6LP3146 alkalimanganese, multi-stage battery indicator

Design

- · Two-pole voltage tester with two firmly attached high-tension probes made of epoxy with moulded resistor decades, approx. 2,21 M Ω each probe
- Impact resistant, dust-proof plastic casing with unbreakable display cover, protection category
- · PUR sheated cable, twin insulated

Standards

EN/IEC 61243-2 high voltage tester EN/IEC 60071 surge voltage strength EN/IEC 61010 and EN 50110-1 (VDE 0105-1) (further details see risk analysis)

Test label

Date of the next examination on the sticker, repeated inspection at least every 6 years

Dimensions / Weight

550 x 70 x 70 mm / 540 g



Two-pole high voltage tester up to 11 kV AC / 16 kV DC





Indication of absence of voltage



Colour change of the display at voltage

The MultiSafe HS 11 is a two-pole high voltage tester with LED signals and precise indication of voltage level and frequency.

- Precise indication of voltage up to 11 kV AC / 16 kV DC
- Highest degree of safety provided by moulded protective resistors within the GRP-tube
- Surge voltage strength > 250 kV
- Self-test for checking protective resistors and function

Application

The MultiSafe HS 11 is a compact two-pole voltage tester for alternating voltages up to 11 kV and direct voltages up to 16 kV. It is particularly suitable for quickly and reliably detecting the voltage across capacitor banks and DC busbars of converters, as well as feeds from traffic systems, etc.

Voltage level, polarity and frequency are indicated by several systems.



Test with HS 11 at 10 kV transformator

Safety

- Surge voltage strength > 250 kV due to moulded protective resistors
- Integrated self-test to test the protective resistors, function and connection to earth (for HS 11MA / HS 11UK)
- Redundate test system with continuous self-monitoring for indicating the absence of voltage


Three display-systems

- · LEDs red for voltage, green for standby and absence of voltage
- Display for voltage value, frequency as well as voltage type and polarity Acoustic signal for voltage > U₊ = 50 V

Accessories

Accessories are not included in scope of delivery

 Various test electrodes page 88 Standard electrode-i round for busbars and test holes



Article Integrated Earth For For For For self-test contact grounded ungrounded indoor outdoor installations installations HS 11 50 - 11 000 V AC 89304 50 - 16 000 V DC HS 11MA 50 - 11 000 V AC 89305 Magnet 50 - 16 000 V DC HS 11UK 50 - 11 000 V AC 89335 50 - 16 000 V DC

Easy operation

The one-button operation facilitates the application. The result is clearly indicated on the display and by LEDs.

Robust design

High-quality elements guarantee function and safety under extreme conditions:

- Impact resistant plastic casing with break-proof display cover
- Dust- and waterproof (IP 65, approved for operation in outdoor areas)
- Twin insulated PUR sheated cable with additional mechanical protection by corrugated hose
- High voltage probes made of glass fibre-reinforced plastic with moulded resistor decade

Types



HS 11MA with magnet and HS 11UK with universal clamp for fixed connection to ground potential.



Solid case with aluminum frame



Bag with shoulder strap and ring bolt

Technical data

Two-pole high voltage tester MultiSafe HS 11

Nominal voltage range

50 ... 11000 V AC / 16000 V DC

Display range 50 ... 11000 V AC / 16000 V DC

Frequency range

DC / 15 ... 500 Hz

Input resistance

Current peak value

0,29 mA at 16000 V DC

Surge voltage strength > 250 kV (test report available)

30 MO

Response voltage U_t (change green / red)

- 1. red LEDs for voltage $> U_t$
- green LEDs for standby / absence of voltage 2. Two-line LCD with backlight white / red for indication of voltage, frequency, type of voltage and battery status
- 3. Acoustic signa > Ut

Measurement ranges / Accuracy

50 ... 1000 V DC ± 2,5% + 5 Digits

50 ... 1000 V AC ± 5% + 10 Digits 1,01 ... 16,00 (16,50) kV DC ± 2,5% + 5 Digits

1,01 ... 11,00 (12,00) kV AC ± 5% + 10 Digits

15 min, Auto-off-function at absence of voltage Construction

For indoor and outdoor installations

IP 65, device can be used in moist environments

Operating temperature

– 15°C ... + 55°C

Self-test

Testing function and protective resistors obligatory before indication of measurement results

Power supply

9 V-Block IEC 6LR61 / 6LF22 / 6LP3146 alkalimanganese, multi-stage battery indicator

- Two-pole voltage tester with two firmly attached high-tension probes made of GRP with moulded resistor decades, approx. 15 $M\Omega$ each probe
- Impact resistant, dust-proof plastic casing with unbreakable display cover, protection category
- PUR sheated cable, twin insulated with additional mechanical protection by corrugated

Standards

EN/IEC 61243-2 high voltage tester EN/IEC 60071 surge voltage strength further applied standards: EN/IEC 61010 and EN 50110-1 (VDE 0105-1) (further details see risk analysis)

Date of the next examination on the sticker, repeated inspection at least every 6 years

Dimensions / Weight

1150 x 200 x 60 mm / 0,96 kg Length of test probes 675 mm



MultiSafe HS 36

Compact high voltage tester up to 36 kV AC/DC







Color change of the 360 $^{\circ}$ LED light strip and the LCD illumination when voltage is applied

With the MultiSafe HS 36, DC and AC voltage up to 36 kV against ground can be tested safely and quickly.

- Precise indication of voltages up to 36 kV AC/DC and frequency up to 200 Hz
- Highest degree of safety provided by moulded protective resistors within the double-walled GRP-tube surge voltage strength > 500 kV
- robust housing, IP 65

Application

The MultiSafe HS 36 is a two-pole voltage tester for alternating and direct voltages up to 36 kV against ground.



Testing with HS 36 in a 36 kV distribution panel

Design

High-quality elements guarantee function and safety under extreme conditions:

- High voltage probe with moulded resistor decade made of double-walled GRP-tube
- Dust- and waterproof display part made of ABS with unbreakable display cover
- Twin insulated line with large universal clamp for secure grounding
- Modular design with impact resistant, glass fibre-reinforced plastic tube, dismountable ground line and clamp

Safety

- Surge voltage strength > 500 kV due to moulded protective resistors
- Integrated self-test to test the protective resistors, function and connection to earth
- Redundate test system with continuous self-monitoring for indicating the absence of voltage

Easy operation

The one-button operation simplifies the application. The result is clearly indicated on the display and by LEDs.

Three display-systems

- LEDs red for voltage, green for standby and absence of voltage
- Display for voltage value, frequency as well as voltage type and polarity
- Acoustic signal for voltage > U_t

Device Size

The MultiSafe HS 36 is available in 3 versions:

- HS 36 divisible short version transport length 0,92 m test distance 860 mm
- HS 36C not divisible short version transport length 0,97 m test distance 745 mm
- HS 36B not divisible normal version transport length 1,43 m test distance 860 mm



Accessories

Accessories are not included in scope of delivery

 Various test electrodes page 88 Standard electrode-i round for busbars and test holes





Robust and waterproof hard case for size HS 36 and HS 36C

For For For Article Transport Earth For ungrounded outdoor contact arounded indoor no lenath installations voltage installations HS 36 89308 50 - 36 000 V AC/DC HS 36C Universal 89353 50 - 36 000 V AC/DC clamp HS 36B 89346 1,43 m 50 - 36 000 V AC/DC

Technical data

Two-pole high voltage tester

MultiSafe HS 36

Nominal voltage range

50 ... 36000 V AC / DC

Display range

40 ... 36000 V AC / DC

Frequency range

DC / 15 ... 200 Hz

Display

red LEDs for voltage > Ut
 green LEDs for standby / absence of voltage

- Two-line LCD with backlight white / red for indication of voltage, frequency, type of voltage and batton status.
- 3. Acoustic signa > Ut

Indicator group

I and III

Response voltage U_t (change green / red)

1200 V

Measurement ranges / Accuracy

40 ... 1000 V AC/DC ± 5% + 10 Digits 1,0 ... 9,9 kV AC/DC ± 5% + 10 Digits 10 ... 36 kV AC/DC ± 5% + 10 Digits

Input resistance

119 MΩ

Current peak value < 0,4 mA at 36000 V

automatic range switching

On-time

15 min

Self-test
Testing function and protective resistors

Surge voltage strength

> 500 kV (test report available)

Construction

For indoor and outdoor installations

IP 65, device can be used in moist environments.

Operating temperature

– 15°C ... + 55°C

Power supply

6 x AA 1,5 V, multi-stage battery indicator

esign

- Two-pole voltage tester with fixed connection to ground
- One-piece (HS 36B / C) or two-piece (HS 36) high-voltage test probe made of double-walled GRP pipe with molded resistance decade
- Display part in impact-resistant, dust-proof plastic housing IP 65
- 6 m PUR high voltage cable 40 kV with universal clamp for busbars and fixed ball points up to Ø 25 mm

Standards

EN/IEC 61243-2 high voltage tester EN/IEC 60071 surge voltage strength further applied standards: EN/IEC 61010 and EN 50110-1 (VDE 0105-1) (further details see risk analysis)

Test label

Date of the next examination on the sticker, repeated inspection at least every 6 years

Dimensions / Weight


HS 36: 1430 x 100 x 100 mm / 4,10 kg Transport length dismantled 920 mm

HS 36B: 1430 x 100 x 100 mm / 3,70 kg Transport length 1430 mm

HS 36C: 970 x 100 x 100 mm / 3,50 kg Transport length 970 mm



Ex-proof measuring and testing devices



Type overview Ex-proof measuring and testing devices

ΩMegaSafe EP 4



- Compact resistance measuring deviceEasy handlingVersatile accessories

	EP 4
Voltage measurment range	only warning for external voltage
Resistance measurment range	0,00 Ω - 1999 kΩ
Current measurement range	-
Temperature measurment range	-
Application	Monitoring of protective measures Line and resistance measuring device according to EN / IEC 61557-4
Ex approval	
Ex application group	-
Ex intrinsically safe in accordance with	-
Gas group	-
Temperature class	-
Power supply	Battery 9 V 6LR61
Article number	83302
Page	62

ΩMegaSafe EP 4Ex



- Instinsically safe resistance meterEasy handlingBattery saving measurement

EP 4Ex
only warning for external voltage
0,00 Ω - 1999 kΩ
-
-
Monitoring of protective measures
Line and resistance measuring device according to EN / IEC 61557-4
Il 2G (chemistry)
ib
IIC
T4
Battery 9 V 6LR61 Duracell
83301
62

ΩMegaSafe ISO 1



- Insulation tester
- Compact design

Easy handling
ISO 1
only warning for external voltage
1 kΩ - 20 GΩ
-
-
Monitoring of protective measures
High-impedance megohmmeter and insulation tester according to EN / IEC 61557-2
-
-
-
-
Battery 9 V 6LR61
83315
64

ΩMegaSafe ISO 1Ex




- Instinsically safe insulation tester
 Direct measuring in Ex-areas without interrupting production processes

VarioSafe EXM 25



- Intrinsically safe multimeter up to 1000 V
- Automatic measuring range selection
 Versatile accessories

sy handling	interrupting production processes	 Versatile accessories
ISO 1	ISO 1Ex	EXM 25
only warning for external voltage	only warning for external voltage	0 - 1000 V
1 kΩ - 20 GΩ	1 kΩ - 1999 GΩ	0,0 Ω - 19,99 ΜΩ
-	-	0 mA - 2,00 A
-	-	only with TMZ - accessories
Monitoring of protective measures High-impedance megohmmeter and insulation tester according to EN / IEC 61557-2	Monitoring of protective measures High-impedance megohmmeter and insulation tester according to EN / IEC 61557-2	Intrinsically safe multimeter
	•	•
-	II 2G (chemistry) I M2 (mining)	II 2G (Chemie) I M2 (Bergbau)
-	ib	ib
-	IIB	IIB (up to 1000 V) IIC (up to 690V)
-	T4	T6
Battery 9 V 6LR61	Battery 9 V 6LR61 Duracell	Intrinsically safe Lithium battery Tietzsch
83315	83310	82026
64	64	68



ΩMegaSafe EP 4 / EP 4Ex

Compact earth resistance tester for safe areas & hazardous Ex-areas





Test lines in accordance with EN-61010-031 CAT III Cap removable for CAT II environments

The ΩMegaSafe EP 4 is a manageable resistance measuring device for fast testing according to EN/IEC 61557-4 of protective and grounding lines, equipotential bonding lines and lines at lightning arrester.

- Safe and universal between 10 m Ω and 2 M Ω
- High measurement current 0,2 A for Lo- Ω -range up to 10 Ω
- Fast compensation of measuring line per keypress
- Automatic pole change and storage of measurement results



Low resistive line tests

Easy testing of resistances in protective lines and grounding systems, equipotential bonding lines, shielding etc. in accordance with EN 61557-4 (VDE 0413-4).

Universal and safe

Measurements between 10 m Ω and 2 $M\Omega$ with extreme safety against external voltage

- Lo-Ω-measurement range up to 10 Ω with high measurement current 0,2 A
- Further measurement ranges up to 2000 $k\Omega$
- Usable in mains up to 400 V
- Acoustic and optic warning in case of external voltage, flashing indication of voltage value
- Robust, manageable casing with attached test prod for heavy demands,

EP 4 for reliable and fast low resistive tests

Easy handling

- Zero balance (compensation) of measuring line per keypress
- Supports several measuring lines with an impedance up to 3,5 Ω (approximately 200 m) for quick results
- Automatic pole change and storage of measurement results (can be switched off)



Quick compensation of the measuring line




Three display systems

Unambiguous and rapid recognition of function, result and danger:

- 1. Bright LED for external voltage, polarityand Lo-Ω-measurement with 0,2 A
- 2. Clear display for measurment result and function with backlight
- 3. Acoustic warning signal

Accessories

Test lines 73009 and battery are included in the delivery of the EP 4 (standard version) or EP 4Ex (Ex-proof version).



Accessories are not included in scope of

- 50 m measuring line on decoiler with standard socket, not for Ex-areas
- 50 m measuring line on wire reel Contact clamp with standard socket
- Leather bags
- Sawtooth test prod for rusty and
- varnished test sites



Test prod for rusty and varnished test sites

Technical data

Line and resistance measuring device EP 4 / EP 4Ex according to EN/IEC 61010-1 and EN/IEC 61557-4 (VDE 0413 part 4) Ex-proof version EP 4Ex additionally according to DIN EN 60079-0 and 60079-11

EC type examination certificate (EP 4Ex)

⟨Ex⟩ II 2 G Ex ib IIC T4 ATEX 552826

resolution 0,01 Ω resolution 0,1 ... 1 Ω 10 Ω (Lo-Ω) 100, 2000 Ω 20, 200, 2000 kΩ resolution $0,01 \dots 1 k\Omega$

> 4 V

1,5 % + / - 4 digit at 20°C

Measurement current

10 Ω (Lo- Ω)-range: 100 Ω-range: 20 mA 1 μA ... 20 mA further ranges:

Open-circuit voltage

Measuring line balance

Automatic 0-balance (CAL) up to 3.5 Ω

Digital indication

2-line LCD-display, 3 ½ digit, overflow indication via OL backlight

Voltage indication

Red LED and acustic warning signal as well as indication of the value in Volt

Overvoltage protection

Up to 400 V reversible via semiconductor and via special fuse

Overvoltage category

CAT III 300 V / CAT II 600 V according to EN/IEC 61010-1

Operating temperature

-10°C ... + 50°C

Power supply

Battery 9 V-Block AlMn EP 4: 9 V-Block IEC 6LR61 / 6LF22 / 6LP3146 (alkaline-manganese) any manufacturer EP 4Ex: only Duracell MN 1604, 6LF22 / 6LR61 Plus Power Duralock (black /yellow) multi-stage battery indicator automatic switch-off

Made of impact resistant ABS with unbreakable display cover

Protection category

IP 65. device can be used in moist environments Dimensions / Weight

60 x 230 x 40 mm

EP 4: 180 a EP 4Ex: 220 g



ΩMegaSafe ISO 1 / ISO 1Ex

Compact megohmmeter for safe areas & hazardous Ex-areas





ISO 1 with adjustable probe tip

The ΩMegaSafe ISO 1Ex is a compact high-impedance testing device for insulating resistances and bleeder resistors in potentially explosive atmospheres.

- Safe and universal between 1 k Ω and 2 T Ω
- Test voltage 100, 250, 500, 1000 V for ISO 1 32, 100, 500 V for ISO 1Ex
- Indication of external voltage and integrated voltage indication up to 500 V
- Push button for rapid discharge of capacities



Easy insulation tests

In Ex-areas with EN 61557-2 (VDE 0413-2), connectible bleeder test in accordance with EN 61340.

Universal and safe

- Measurements between 10 kΩ and $2 G\Omega / 2 T\Omega$ with extreme safety against
- Robust, manageable casing with fixed test prod, IP 65
- 7 measurement ranges with automatic range selection
- Acoustic and optic warning in case of external voltage, flashing indication at voltages 32 V
- Push button for rapid discharge of capacities

Reliable and fast

Easy handling:

- Test voltage selection per push button
- Simultaneous indication of test voltage and resistance value on the two-line display
- Warning against voltages > 32 V and rapid discharge of capacities per push button
- Fast measurements in GΩ ranges, measurement option TΩ switchable (3 additional measurement ranges)



Three readout systems

Unambiguous and rapid recognition of function, result and danger:

- 1. LED for external voltage, active testing and selected test voltage
- 2. Display for test voltage and measurment value with backlight
- 3. Acoustic warning signall

Accessories

- one test line 84311 600 V CAT III 80 cm with crocodile clip and battery included in scope of delivery (ISO 1)
- two test lines 84311 / 84314 600 V CAT III red and black 80 cm with crocodile clips and battery included in scope of delivery (ISO 1Ex)
- further accessories are not included Leather bags
- Attachable test probe

Special accessories for measurements up to 2 $T\Omega$:

Special measuring lines and electrodes are required for measurements at bleeder and surface resistances

- ISO-TΩ measuring line
- Annular electrode in accordance with EN 61340-5-1 and EN 61340-2-3 for measurements of surface resistance and volume resistivity, weight: 0,515 kg
- Electrode in accordance with EN 61340-4-1 and EN 61340-2-3 for measurements of surface and bleeder resistance, weight: 2,27 kg



Check the conductivity of ESD floors



Attachable test probe CAT III (not suitable for Ex-application)

Туре	Article no.	Insulation test	Testing of leakage resistors	Voltage warning	Ex-proofed
ISO 1	83315	•		•	
ISO 1Ex	83310	•		•	-
ISO 1Ex-T	83313	-	•	•	-

Technical data

High-impedance megohmmeter ΩMegaSafe ISO 1 / ISO 1Ex according to EN/IEC 61010-1 and EN/IEC 61557-2 (VDE 0413 part 2) Ex-proof version in accordance with EN 60079-0 and EN 60079-11

EC type examination certificate (ISO 1Ex)

€ II 2 G Ex ib IIBT4 BVS 06 ATEX E130 (Ex) I M2 (M1) EX ib [ia] I BVS 06 ATEX E130

Measurement ranges

1,999 MΩ	resolution	1 kΩ	5% +/- 5D
19,99 MΩ	resolution	10 kΩ	5% +/- 5D
199,9 MΩ	resolution	100 kΩ	5% +/- 5D
1,999 GΩ	resolution	1 ΜΩ	5% +/- 5D
19.99 GΩ	resolution	10 MΩ	10% +/- 5D

with selected measurement option $T\Omega$ (only ISO 1Ex-T): 199.9 GΩ resolution 100 MΩ 10% +/- 5D 1999 G Ω resolution 1 G Ω 25% +/- 5D

Accuracy

5% +/- 5 Digit at 20°C

Test voltage/measurement current (ISO 1)

0 V	1 mA	+/-20 %
0 V	1 mA	+/-20 %
0 V	1 mA	+/-20 %
00 V	1 mA	+/-20 %

Test voltage/measurement current (ISO 1Ex)

32 V	64 µA	+/-20 %
100 V	200 μA	+/-20 %
500 V	1 mA	+/-20 %

Discharge push-button

For rapid discharge of capacities

Digital indication

2-line LCD-display, 3 ½ digit, overflow indication via OL

Voltage indication

Red LED and acustic warning signal as well as indication of the value in Volt 24 - 400 V AC

Overvoltage category

CAT IV 600 V according to EN/IEC 61010-1

Operating temperature

-10°C ... + 50°C

Power supply

Battery 9 V-block ISO 1: 9 V-block IEC 6LR61 / 6LF22 / 6LP3146 (alkaline-manganese) any manufacturer ISO 1Ex: only Duracell MN 1604, 6LF22 / 6LR61 Plus Power Duralock (black /yellow) multi-stage battery indicator automatic switch-off

Made of impact resistant ABS with unbreakable display cover, antistatic coated

Protection category

IP 65, device can be used in moist environments Dimensions / Weight


60 x 230 x 40 mm / 220 g




Accessories Ω MegaSafe EP 4 / ISO 1Ex

The Ω MegaSafe EP 4 and ISO 1Ex can be customized with accessories for different measurement tasks. Long cables extend the test area, special test probes and electrodes facilitate the work.

Test lines



Test probes and clamps



Electrodes



Bags and storage



VarioSafe EXM 25

Multimeter for mining and chemical industries





The VarioSafe EXM 25 is an intrinsically safe multimeter for potentially explosive atmospheres.

- Universal for resistance. current, frequency, temperature andvoltage up to 1000 V
- For intrinsically safe and not intrinsically safe circuits up to 1000 V according to ATEX directive 94/9 EG
- Highest degree of safety provided by moulded protective resistors in DATA-HOLD test prods CAT IV, 1000 V
- Intrinsically safe source of energy Li-battery
- Robust casing made of antistatic plastic



Universal and variable

- 5 integrated measurement functions
- Illuminated two-line display for voltage, resistance, current, frequency and temperature with test attachment
- Power supply either from battery or accu
- Multifunctional accessories

Safe

Voltage tester functions

- Moulded resistors directly behind the test prods quarantee an absolutely safe voltage testing - CAT IV 1000 V
- Approved for intrinsically safe and not intrinsically safe circuits up to 1000 V
- Distinctive by separate test prods for voltage or resistance Voltage test prods lockable by bayonet
- fastenings additional LED signal for Moulded safety barrier protects against
- voltage up to 1000 V during resistance measurements
- Integrated control of current range up to 1000 V

Easy operation

Automatic function and integrated safety against operating errors

- Automatic selection of measurement
- Indication of type of voltage + ~
- Red LED signalises voltage, green LED indicates continuity
- DATA-HOLD push button within the measuring tip saves the displayed value
- Self-test and automatic battery check
- Automatic switch-off after 60 sec when no measurements are taken

Robust casing

For decades approved in mining

- Special casing made of impact resistant antistatic plastic and unbreakable display cover
- Universal jack with bayonet fastening for DATA-HOLD test prods and further accessories
- Standard sockets for resistance and
- LEDs for voltage and resistance



Standard accessories

DATA-HOLD test prods for voltage and frequency up to 1 kV and standard prods for resistance/current, as well as an intrinsically safe energy source, accu or battery are included in the scope of delivery.

Accessories / spare parts

The following accessories are not included in scope of delivery

- Ever-ready bag
- Lithium-battery intrinsically safe T6
- Temperature measurement accessory, intrinsically safe, -80°C up to +600°C Universal sensor Fe-CuNi
- Surface sensor Fe-CuNi

Technical data

Intrinsically safe multimeter VarioSafe EXM 25 tested an certified in accordance with EN 60079-0 and EN 60079-11

EC type examination certificate

Nominal measurement ranges

usable in electricity networks group Ex I bis 1(2) kV, Ex IIB and Ex IIC up to 690 V

Direct voltage 1 kV

Red LED from 12 V, LCD 3 1/2-digit: 1, 10, 100, 1000 V (1610 V), ± 1,5% + 3 digit resolution 0.001 ... 1 V

Alternating voltage 1 kV

Red LED from 12 V, LCD 3 1/2-digit, TRMS; 10, 100, 1000 V (1160 V) resolution 0,01 ... 1 V ±1,5% + 3 digit at 0 ... 100 Hz ±5% + 5 digit at 101 ... 500 Hz

2 MΩ distributed to 4 resistances, moulded into DATA-HOLD test prods

Continuity/resistance

Green LED LCD 3 1/2-digit 200, 2000 O 20, 200, 2000 kΩ, 2 MΩ, 20 MΩ ± 1 % + 5 digit,

AC/DC 1000 mA, 2 A ± 1 % + 2 digit resolution 1 ... 10 mA

Frequency 200, 2000 Hz ± 1 % + 2 digit, resolution 0,1 ... 1 Hz

10 kHz ± 3 % + 2 digit, resolution 0,01 kHz Temperature with measurement accessory

-80°C... +150°C ± 1,5 % + 3 digit, resolution 0,1°C -80°C... +600°C ± 1,5 % + 2 digit, resolution 1°C

Further functions

Automatic selection of measurement range, indication of function, self-test, automatic switch-off

Power supply

Intrinsically safe energy source, exchangeable Li-battery (T6) exchange in Ex-areas admitted

Operating temperature

- 10°C ... + 40°C

PA impact resistant, antistatic, LCD cover PC unbreakable

Protection category

IP 54, device can be used in moist environments

Dimensions / Weight


85 x 180 x 38 mm / 335 g




Accessories VarioSafe EXM

Application area of the VarioSafe EXM can be extended by accessories. These accessories are designed for use in Ex-areas.


Measuring lines



Batteries and accumulators



Accessories



Bag



Article list

Vol	tage te	ester up t	to 1000 V	phase tester single-pole	phase sequence indicatic	adjustable electrode leng	acoustic voltage indicatic	al load	works without battery
	Art. No.	Туре	Description	phase te	phase se	adjustab	acoustic	additional load	works w
	81411	SPB 500B	Prüfball analog 20500 V phase / phase sequence indication, continuity and self-test, CAT IV 500 V	•	-	-			-
	81401	SPB 500PR	Prüfball Analog 20500 V phase / phase sequence indication, continuity and self-test, CAT IV 500 V with additional load and vibration indication	•		•		•	•
SPB	81402	SPB 500PRA	Prüfball Analog 20500 V phase / phase sequence indication, continuity and self-test, CAT IV 500 V with additional load and acoustic signal	•	-	-	•	•	•
Prüfball SPB	81414	SPB 1000B	Prüfball analog 501000 V phase / phase sequence indication, continuity and self-test, CAT IV 1000 V	-	•	-			•
	81404	SPB 1000PR	Prüfball analog 501000 V phase / phase sequence indication, continuity and self-test, CAT IV 1000 V with additional load and vibration indication	•	•	•		•	•
	81422	SPB 500L	Prüfball digital 24500 V phase / phase sequence indication, continuity and self-test, CAT IV 500 V with additional load	-	•	-		•	_
	81423	SPB 1000L	Prüfball digital 241000 V phase / phase sequence indication, continuity and self-test, CAT IV 1000 V with additional load	-	•	•		-	0
			315 x 105 x 60 mm; 0,470 kg						
er ZAP	81314	ZAP 350	Electricity meter tester analog 20500 V phase / phase sequence indication, continuity and self-test 350 W additional load, CAT IV 300 V 300 x 200 x 50 mm; 0,640 kg	-	-	-		350 W	•
Electricity meter tester ZAP	81315	ZAP 350L	Electricity meter tester digital 24500 V phase / phase sequence indication, continuity and self-test 350 W additional load, CAT IV 500 V 300 x 200 x 50 mm; 0,635 kg			•		350 W	_
Electri	81316	ZAP 1050L	Electricity meter tester digital 24500 V phase / phase sequence indication, continuity and self-test 1050 W additional load, CAT IV 500 V 400 x 175 x 75 mm; 0,950 kg	•	-	-		1050 W	_

 $[\]hfill\square$ Maintenance-free thanks to integrated Longlife battery for additional functions

Voltage tester up to 1000 V

	Art. No.	Туре	Description		phase test	phase seq	adjustable	acoustic vo
	84402	DSP 4	MultiSafe DSP 01000 V AC / 1500 V DC phase / phase sequence / continuity / self-test		-	_		
			CAT IV 600 V / CAT III 1000 V					
	84403	DSP 4F	MultiSafe DSP 01000 V AC / 1500 V DC phase / phase sequence / continuity / self-test phase sequence without ground potential (IT power grids), CAT IV 600 V / CAT III 1000 V			•		
	84405	DSP 4ST	MultiSafe DSP 01000 V AC / 1500 V DC phase / phase sequence / continuity / self-test adjustable electrode length 4/15 mm CAT IV 600 V / CAT III 1000 V					
	84406	DSP 4FST	MultiSafe DSP 01000 V AC / 1500 V DC phase / phase sequence / continuity / self-test IT phase sequence test adjustable electrode 4/15 mm CAT IV 600 V / CAT III 1000 V					
MultiSafe DSP	84404	DSP 4UL	MultiSafe DSP 01000 V AC / 1500 V DC phase / phase sequence / continuity / self-test CSA / UL-certification adjustable electrode 4/15 mm CAT IV 600 V / CAT III 1000 V					
Ault			300 x 100 x 50 mm; 0,360 kg					
W	84502	DSP 5B	MultiSafe DSP 5B UN VDE 01000 V AC / 1500 V DC phase / phase sequence / continuity / self-test phase sequence without PE (IT power grids), CAT IV 1000 V	i 1/4		•		
	84501	DSP 5	MultiSafe DSP 5 U _{N VDE} 01000 V AC / 1500 V DC U _{Load} 01000 V AC / 1200 V DC phase / phase sequence / continuity / self-test IT-phase sequence test additional load CAT IV 1000 V		-	•		
	84503	DSP 5ST	MultiSafe DSP 5ST UNVDE 01000 V AC / 1500 V DC ULoad 01000 V AC / 1200 V DC phase / phase sequence / continuity / self-test IT-phase sequence test additional load adjustable electrode 4/15 mm CAT IV 1000 V		•	•	•	
			315 x 105 x 60 mm; 0,425 kg					



260 x 75 x 75 mm; 0,230 kg

cesso	ries volta	ge tester up to 1000 V	types	sads	DSP 4F	DSP 4ST /DSP 4UL / D	DSP thread set require
Art. No.	Type	Description	SPB all types	ZAP all types	DSP 4 / DSP 4F	DSP 4S	DSP thr
81020	SPB-S500-Y*	Extension 515 mm insulated stainless steel tube, 1000 V 515 x 20 x 20 mm; 0,070 kg	 •				
81022	SPB-S600-Y*	Extension 615 mm insulated stainless steel tube, 1000 V 615 x 20 x 20 mm; 0,080 kg	 -	-			
81028	SPB-S820-Y*	Extension 820 mm light GRP-tube, 1000 V 820 x 20 x 20 mm; 0,115 kg	 -	-			
84313	LSP-S500-Y*	Extension 505 mm attachable insulated stainless steel tube, 1000 V 505 x 20 x 20 mm; 0,075 kg			-		
84010	DSP-S550-Y*	Extension 550 mm screwable insulated stainless steel tube, 1000 V 550 x 30 x 30 mm; 0,090 kg			-	-	-
84014	DSP-S850-Y*	Extension 850 mm screwable light GRP-tube, 1000 V 860 x 30 x 30 mm; 0,090 kg			-	-	-
81031	S-HUELSE	Plastic sleeve for storage of extensions up to 600 mm Suitable for a pair of extensions 350 x 45 x 45 mm; 0,070 kg					



- * Please select the electrode shape when ordering
 Electrode Y for overhead lines (standard)
 Electrode i for busbars and measuring points

Insertion prod	81021	SPB-S20-A	Insertion prod 20 mm screwable for tests on underground cables, 1000 V 90 x 20 x 20 mm; 0,015 kg	(PB-8)	—)##		-	-				
Inserti	84321	DSP-S20-A	Insertion prod 20 mm screwable for tests on underground cables, 1000 V 140 x 30 x 30 mm; 0,040 kg	=		-				•	•	
Pin prod	81023	SPB-S65	Flexible pin prod 3 x 65 mm screwable for narrow test points CAT IV 600 V / CAT III 1000 V 145 x 20 x 20 mm; 0,015 kg	flex			-	-				
	84013	DSP-S57	Flexible pin prod 3 x 57 mm attachable for narrow test points CAT IV 600 V / CAT III 1000 V 145 x 20 x 20 mm; 0,015 kg		— <u>III</u>				-			•
	84315	DSP-S56	Flexible pin prod 3 x 56 mm screwable for narrow test points CAT IV 600 V / CAT III 1000 V 180 x 30 x 30 mm; 0,040 kg	-	=H21)	_				•	•	
	84318	DSP-S110	Flexible pin prod 3 x 110 mm screwable for narrow test points CAT IV 600 V / CAT III 1000 V 235 x 30 x 30 mm; 0,040 kg		files				•			

Accessories voltage tester up to 1000 V

					SPB all types	ZAP all types	DSP 4 / DSP 4F	DSP 4ST /DSP 4	DSP thread set r	LSP 4B / LSP 4L
	Art. No.	Туре	Description		SPB all	ZAP all	DSP 4	DSP 48	DSP th	LSP 4B
er	81029	SPB-S-ADA	Screwable adapter with 4 mm socket suitable for the connection of test leads CAT IV 600 V / CAT III 1000 V 70 x 20 x 20 mm; 0,015 kg	- } ipi	•	•				
Adapter	84011	DSP-S-ADA	Attachable adapter with 4 mm socket suitable for the connection of test leads CAT IV 600 V / CAT III 1000 V 70 x 20 x 20 mm; 0,015 kg				-			-
	84312	DSP-S-ADAS	Screwable adapter with 4 mm socket suitable for the connection of test leads CAT IV 600 V / CAT III 1000 V 120 x 30 x 30 mm; 0,035 kg					•		
	84019	DSP -G4	Thread set including glue for DSP 4 / DSP 4F Required for the use of screw-on extensions and adapters 170 x 100 x 30 mm; 0,020 kg							
DSP thread set	84023	DSP ST-G4	Thread set including glue for DSP 4ST / DSP 4FST / DSP 4UL Required for the use of screw-on extensions and adapters 170 x 100 x 30 mm; 0,020 kg							
	84024	DSP -G5	Thread set including glue for DSP 5 / DSP 5B / DSP 5ST Required for the use of screw-on extensions and adapters 170 x 100 x 30 mm; 0,020 kg							
Test lines	84311	L-SETR	Test line 1 m with two 4 mm plugs, red including crocodile clip, opening width 20 mm CAT IV 600 V / CAT III 1000 V 170 x 100 x 30 mm; 0,060 kg	O	•	•	•	•		•
Test	84314	L-SETS	Test line 1 m with two 4 mm plugs, black including crocodile clip, opening width 20 mm CAT IV 600 V / CAT III 1000 V 170 x 100 x 30 mm; 0,060 kg	Q		•	-	•		•
Testbox	81041	SP 200	Manageable voltage source testbox for enhanced self-test generates 50 - 690 V test voltage incl. 6 AA batteries, Not suitable for testing with screwed-on extension probes. 170 x 75 x 75 mm; 0,380 kg		•	-	-	•		•
Protective cap	24315	SPB-CAP	Protective cap for Prüfball SPB / ZAP for adjusting the electrode length 4/15 mm and as transport protection Price for packaging = 2 pieces 170 x 100 x 30 mm; 0,060 kg							

Accessories voltage tester up to 1000 V

	Art. No.	Туре	Description	
	81030	SP-LED	Leather bag for SPB / DSP with hand strap and shoulder strap 300 x 130 x 60 mm; 0,475 kg	
	84020	DSP-ETU	Artificial leather case for DSP 4 / LSP 310 x 120 x 30 mm; 0,125 kg	
	84021	DSP43546	Cloth bag Cordura for DSP 4 with belt loop 310 x 160 x 15 mm; 0,075 kg	
	84025	DSP-COR5	Cloth bag Cordura for DSP 5 / SPB / EP 4 / EP 4Ex / ISO 1 / ISO 1Ex with belt loop 320 x 170 x 15 mm; 0,075 kg	
	85320	LSP-COR	Cloth bag Cordura for LSP with belt loop 295 x 135 x 15 mm; 0,070 kg	
Bags	81035	SP-KLT-S600	Artificial leather bag for SPB / DSP / LSP and extensions up to 600 mm with shoulder strap 650 x 175 x 50 mm; 0,225 kg	(
	81033	Z350-LED	Leather bag for ZAP 350 with shoulder strap 300 x 210 x 55 mm; 0,560 kg	
	81037	Z1050-LED	Leather bag for ZAP 1050L with shoulder strap 350 x 210 x 60 mm; 0,640 kg	
	84333	HS5-KLT	Artificial leather bag for HS 5 / SPB / ZAP and extensions up to 600 mm with zipper and shoulder strap 660 x 210 x 20 mm; 0,230 kg	(
	81039	SPB-HW-BAG	Cloth bag for DSP-HW or SPB-HW and accessories 670 x 300 x 30 mm; 1,000 kg	

	SPB-types	ZAP-types	DSP 4 / DSP 4F / DSP 4ST	DSP 5 / DSP 5B / DSP 5ST	Extensions up to 600 mm	LSP 4B / LSP 4L
9	-		-			
			•			•
			•			
	-		-	-		
						-
				•		•
		-				
		-				
	-	-	-	-	-	•
		•		•	•	•

Voltage tester for floodwater

		Art. No.	Туре	Description
	Floodwater voltage tester	81347	DSP-HW 2	MultiSafe DSP-HW 2 voltage warner for flooded cellar rooms with 30 m line and clamp on reel Handle with ball electrode 121000 V AC / 1500 V DC integrated self-test 330 x 200 x 240 mm; 2,500 kg
i	Floodwat	81348	SET DSP-HW 2	Floodwater-SET consisting of: Voltage warner MultiSafe DSP-HW 2 Screw clamp HW-SZ Earthing spike HW-SPI400 Artificial leather bag DSP-HW 2-BAG 370 x 200 x 260 mm; 4,300 kg
				Compact artificial leather bag for DSP-HW 2 with hand strap, fits for:



	81038	DSP-HW 2-BAG	Compact artificial leather bag for DSP-HW 2 with hand strap, fits for: Voltage warner MultiSafe DSP-HW 2 Screw clamp HW-SZ Earthing spike HW-SPI400 370 x 200 x 260 mm bag size 370 x 200 x 70 mm; 0,640 kg	
Floodwater accessories	81039	HW-BAG	big cloth bag for DSP-HW 2 with hand strap, fits for: Voltage warner MultiSafe DSP-HW 2 Screw clamp HW-SZ Earthing spike HW-SPI400 or Earthing spike HW-SPI600 670 x 300 x 300 mm bag size 670 x 300 x 30 mm; 1,000 kg	
-loodwater	64227	HW-SPI400	Earthing spike, 400 mm fits in bag DSP-HW 2-BAG 400 x 80 x 20 mm; 0,420 kg	
	64224	HW-SPI600	Earthing spike, 600 mm stable execution fits in bag HW-BAG 610 x 100 x 40 mm; 1,600 kg	
	64215	HW-SZ	Screw clamp for earthing on masts 250 x 130 x 30 mm; 0,740 kg	
	81344	S500-HW-2	500 mm extension for special applications 510 x 30 x 30 mm; 0,090 kg	

Demo-Set for DSP-HW 2 consisting of:

RCD-secured connection line

DSP-HW 2 is not included in the demo set ca. 300 x 500 x 300 mm; 2,000 kg

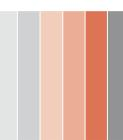
Box for water, test electrode,











The dimensions and weights include the product packaging

Floodwater Demo-Box

64225





4 mm socket

Voltage tester for subways and trains with 3rd-rail

	Art. No.	Туре	Description
3rd rail SPB	81391	SPB 1000L-UB-S	Prüfball digital 501000 V optimized for tests on subways / trams , with selftest with green LED for dark environment, with phase indication, with additional load, usable without or with extension / magnet (both not included) CAT IV 1000 V 315 x 105 x 60 mm; 0,470 kg

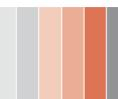


ssories	81090	SPB-S-MAG	Magnet for SPB test electrode for simple contacting of rails suitable for all SPB types 180 x 110 x 40 mm; 0,125 kg
3rd rail accessories	81094	SPB-S-400-0	Extension 400 mm 0-shape insulated stainless steel tube, 1000 V suitable for all SPB types 450 x 60 x 20 mm; 0,085 kg
	81093	SPB-S-500-0	Extension 500 mm 0-shape insulated stainless steel tube, 1000 V suitable for all SPB types 550 x 60 x 20 mm; 0,090 kg










 $\hfill \square$ Maintenance-free thanks to integrated Longlife battery for additional functions

Telescope measuring adapter 1 kV

	Art. No.	Туре	Description
Telescope measuring adapter	89374-MA	TT 1SL-MA	Telescope measuring adapter test height variable up to 6,2 m with integrated spiralcable and 4 mm universal socket to connect measuring devices by standard connection lines. Upper side with hook electrode for hanging. The electrode can be rotated 180° or exchanged for probing. 01000 V AC / 1500 V DC test height variable up to 6,2 m* medium version (size M) - 4-part telescope 1670 x 100 x 150 mm; 6,200 kg *other length on request



Telescope voltage testers 1 kV

Tele	escope	e voltage	e testers 1 kV		max. test height	transport length	bi-color LCD / LED red	
	Art. No.	Туре	Description		max. te	transpo	bi-colo	for indoor
	89370-M	TT 1S-M	Telescope voltage tester with magnet and 1,8 m spiral cable for earth connection 501000 V AC / 1500 V DC Ut = 250 V* test height variable up to 6,2 m short version (size S) - 6-part telescope without additional load 1360 x 200 x 190 mm; 6,100 kg	5		1,30 m	•	
	89370-K	TT 1S-K	with rail foot clamp 1360 x 200 x 190 mm; 6,400 kg	4		·		
	89370-UK	TT 1S-UK	with universal clamp 1360 x 200 x 190 mm; 6,900 kg	1				
	89371-M	Π 1- M	Telescope voltage tester with magnet and 1,8 m spiral cable for earth connection 501000 V AC / 1500 V DC Ut = 250 V* test height variable up to 6,2 m medium version (size M) - 4-part telescope without additional load 1670 x 200 x 190 mm; 5,500 kg	5	6,2 m	1,61 m		
_	89371-K	TT 1M-K	with rail foot clamp 1670 x 200 x 190 mm; 5,800 kg	4		_		
MultiSafe TT 1	89371-UK	TT 1M-UK	with universal clamp 1670 x 200 x 190 mm; 6,300 kg	\				
Mult	89372-M	TT 1L-M	Telescope voltage tester with magnet and 1,8 m spiral cable for earth connection 501000 V AC / 1500 V DC Ut = 250 V* test height variable up to 8,2 m large version (size L) - 6-part telescope without additional load 1670 x 200 x 190 mm; 6,500 kg	5	8,2 m	1,61 m		
	89372-K	TT 1L-K	with rail foot clamp 1670 x 200 x 190 mm; 6,800 kg	4	8	÷		
	89372-UK	TT 1L-UK	with universal clamp 1670 x 200 x 190 mm; 7,300 kg	\(\)				
	89373-M	Π 1XL-M	Telescope voltage tester with magnet and 1,8 m spiral cable for earth connection 501000 V AC / 1500 V DC Ut = 250 V* test height variable up to 10 m Xlarge version (size XL) - 6-part telescope without additional load 2160 x 200 x 190 mm; 7,500 kg	5	10 m	2,10 m		
	89373-K	TT 1XL-K	with rail foot clamp 2160 x 200 x 190 mm; 7,800 kg	4		2		
	89373-UK	TT 1XL-UK	with universal clamp 2160 x 200 x 190 mm; 8,300 kg	1				
			* other response voltage from 50 V on on request					

^{*} other response voltage from 50 V on on request

Telescope voltage testers 1 kV with additional load

	Art. No.	Туре	Description		max. test heig	transport leng
	89374-M	TT 1SL-M	Telescope voltage tester with magnet and 1,8 m spiral cable for earth connection 501000 V AC / 1500 V DC Ut = 250 V* test height variable up to 6,2 m short version (size S) - 6-part telescope with additional load 1360 x 200 x 190 mm; 6,200 kg	5	6,2 m	1,30 m
	89374-K	TT 1SL-K	with rail foot clamp 1360 x 200 x 190 mm; 6,500 kg	4		
	89374-UK	TT 1SL-UK	with universal clamp 1360 x 200 x 190 mm; 7,000 kg	1		
	89375-M	TT 1ML-M	Telescope voltage tester with magnet and 1,8 m spiral cable for earth connection 501000 V AC / 1500 V DC Ut = 250 V* test height variable up to 6,2 m medium version (size M) - 4-part telescope with additional load $1670 \times 200 \times 190$ mm; 5,600 kg	5	6,2 m	1,61 m
_	89375-K	TT 1ML-K	with rail foot clamp 1670 x 200 x 190 mm; 5,900 kg	4		
MultiSafe ∏ 1	89375-UK	TT 1ML-UK	with universal clamp 1670 x 200 x 190 mm; 6,400 kg	1		
Muľ	89376-M	TT 1LL-M	Telescope voltage tester with magnet and 1,8 m spiral cable for earth connection 501000 V AC / 1500 V DC Ut = 250 V* test height variable up to 8,2 m large version (size L) - 6-part telescope with additional load 1670 x 200 x 190 mm; 6,600 kg	5	8,2 m	1,61 m
	89376-K	TT 1LL-K	with rail foot clamp 1670 x 200 x 190 mm; 6,900 kg	4	ω	=
	89376-UK	TT 1LL-UK	with universal clamp 1670 x 200 x 190 mm; 7,400 kg	1		
	89377-M	TT 1XLL-M	Telescope voltage tester with magnet and 1,8 m spiral cable for earth connection 501000 V AC / 1500 V DC Ut = 250 V* test height variable up to 10 m Xlarge version (size XL) - 6-part telescope without additional load 2160 x 200 x 190 mm; 7,600 kg	5	10 m	2,10 m
	89377-K	TT 1XLL-K	with rail foot clamp 2160 x 200 x 190 mm; 7,900 kg	4		
	89377-UK	TT 1XLL-UK	with universal clamp 2160 x 200 x 190 mm; 8,400 kg	\		
			* other response voltage from 50 V on on request			

Telescope voltage testers 1 kV or 36 kV for overhead power lines

	Art. No.	Туре	Description
MultiSafe TT 1FL	89344	SET TT1FL-L	Set telescope voltage tester for tests on overhead power lines with 1,8 m spiral cable and universal clamp for earth connection 501000 V AC / 1500 V DC Ut = 50 V* test height variable up to 8,2 m large version size L - 6-part telescope Set consists of: - telescope voltage tester TT 1L-UK - 2 earthing spikes TT-SPI - artificial leather bag TT-KLT-0-M with shoulder strap and inner compartments for earthing spikes 1670 x 200 x 190 mm; 9,200 kg
MultiSa	89343	SET TT1FL-XL	Set telescope voltage tester for tests on overhead power lines with 1,8 m spiral cable and universal clamp for earth connection 501000 V AC / 1500 V DC Ut = 50 V* test height variable up to 10 m XLarge version size XL - 6-part telescope Set consists of: - telescope voltage tester TT 1XL-UK - 2 earthing spikes TT-SPI - artificial leather bag TT-KLT-0-XL with shoulder strap and inner compartments for earthing spikes






1 kV

1 kV

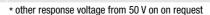




2,10 m


Telescope voltage testers 1 kV for trolley busses

	_			
		Art. No.	Туре	Description
MultiSafe TT-0-Bus		89357-0B7	TT 1S-0B7	Telescope-voltage tester for trolley-busses with overheadline distance 700 mm 501000 V AC / 1500 V DC Ut = 250 V* test height variable up to 6,2 m T-piece removable for transport short version size S - 6-part telescope 1410 x 200 x 190 mm; 6,000 kg
Š				
M		89356-0B7	TT 1M-0B7	Telescope-voltage tester for trolley-busses with overheadline distance 700 mm 501000 V AC / 1500 V DC Ut = 250 V* test height variable up to 6,2 m T-piece removable for transport medium version size M - 4-part telescope 1710 x 200 x 190 mm; 5,500 kg

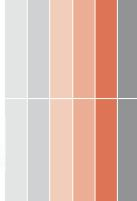


^{**} other overheadline distances on request

T-0-Bus	84338-M	TT-KLO-M	Artificial leather bag for TT-0-Bus size S with shoulder strap and inner compartments for cross tube 330 x 130 x 230 mm; 0,900 kg
Tasche TT-0-Bus	84338-S	TT-KLT-0-S	Artificial leather bag for TT-0-Bus size M with shoulder strap and inner compartments for cross tube 330 x 130 x 230 mm; 1,000 kg







* other response voltage from 50 V on on request

2250 x 200 x 190 mm; 10,200 kg

inner compartments for earthing spikes

Set telescope voltage tester for tests on

overhead power lines
with 1,8 m spiral cable and universal clamp
for earth connection

50...36 000 V AC / DC Ut = 50 V* test height variable up to 10 m XLarge version size XL - 6-part telescope

89397 SET TT36FL-XL
Set consists of:
- telescope voltage tester TT 36XL-UK
- 2 earthing spikes TT-SPI
- artificial leather bag TT-KLT-0-XL
with shoulder strap and

MultiSafe TT 36FL

84

Telescope high voltage testers 3 kV

	Art. No.	Туре	Description	
	89380-M	TT 3S-M	Telescope voltage tester with magnet and 1,8 m spiral cable for earth connection 503000 V AC / DC Ut = 400 V* test height variable up to 6,2 m short version (size S) - 6-part telescope 1410 x 200 x 190 mm; 6,100 kg	5
	89380-K	TT 3S-K	with rail foot clamp 1410 x 200 x 190 mm; 6,400 kg	4
	89380-UK	TT 3S-UK	with universal clamp 1410 x 200 x 190 mm; 6,900 kg	1
	89381-M	TT 3-M	Telescope voltage tester with magnet and 1,8 m spiral cable for earth connection 503000 V AC / DC Ut = 400 V^* test height variable up to 6,2 m medium version (size M) - 4-part telescope $1710 \times 200 \times 190 \text{ mm}$; 5,500 kg	5
က	89381-K	TT 3M-K	with rail foot clamp 1710 x 200 x 190 mm; 5,800 kg	4
MultiSafe TT 3	89381-UK	TT 3M-UK	with universal clamp 1710 x 200 x 190 mm; 6,300 kg	1
Mult	89382-M	TT 3L-M	Telescope voltage tester with magnet and 1,8 m spiral cable for earth connection 503000 V AC / DC Ut = 400 V* test height variable up to 8,2 m large version (size L) - 6-part telescope 1710 x 200 x 190 mm; 6,500 kg	5
	89382-K	TT 3L-K	with rail foot clamp 1710 x 200 x 190 mm; 6,800 kg	4
	89382-UK	TT 3L-UK	with universal clamp 1710 x 200 x 190 mm; 7,300 kg	1
	89383-M	TT 3XL-M	Telescope voltage tester with magnet and 1,8 m spiral cable for earth connection 503000 V AC / DC Ut = 400 V* test height variable up to 10 m Xlarge version (size XL) - 6-part telescope 2200 x 200 x 190 mm; 7,500 kg	5
	89383-K	TT 3XL-K	with rail foot clamp 2200 x 200 x 190 mm; 7,800 kg	4
	89383-UK	TT 3XL-UK	with universal clamp 2200 x 200 x 190 mm; 8,300 kg	1
			* other recognes voltage from 50 V on an request	

^{*} other response voltage from 50 V on on request

Telescope high voltage testers 36 kV

Telescope voltage tester with magnet and 1,8 m spiral cidate for earth connection 9,2 m spot of VAF / Dr. 1 = 200 V short version (size S) - 6-part telescope 1430 x 200 x 190 mm; 7,100 kg with universal clamp and 6 meter 430 x 200 x 190 mm; 7,100 kg with universal clamp and 6 meter 430 x 200 x 190 mm; 7,100 kg with universal clamp and 6 meter 430 x 200 x 190 mm; 6,500 kg with universal clamp and 6 meter 430 x 200 x 190 mm; 6,500 kg with universal clamp and 6 meter 430 x 200 x 190 mm; 6,500 kg with universal clamp and 6 meter 430 x 200 x 190 mm; 6,500 kg with universal clamp and 6 meter 430 x 200 x 190 mm; 6,500 kg with universal clamp and 6 meter 430 x 200 x 190 mm; 6,500 kg with universal clamp and 6 meter 430 x 200 x 190 mm; 6,500 kg with universal clamp and 6 meter 430 x 200 x 190 mm; 6,500 kg with universal clamp and 6 meter 430 x 200 x 190 mm; 6,500 kg with universal clamp and 6 meter 430 x 200 x 190 mm; 6,500 kg with universal clamp and 6 meter 430 x 200 x 190 mm; 6,500 kg with universal clamp and 6 meter 430 x 200 x 190 mm; 7,500 kg with universal clamp and 6 meter 430 x 200 x 190 mm; 7,500 kg with universal clamp and 6 meter 430 x 200 x 190 mm; 7,500 kg with universal clamp and 6 meter 430 x 200 x 190 mm; 7,500 kg with universal clamp and 6 meter 430 x 200 x 190 mm; 7,500 kg with universal clamp and 6 meter 430 x 200 x 190 mm; 7,500 kg with universal clamp and 6 meter 430 x 200 x 190 mm; 7,500 kg with universal clamp and 6 meter 430 x 200 x 190 mm; 7,500 kg with universal clamp 200 x 200 x 190 mm; 7,500 kg with universal clamp 200 x 200 x 190 mm; 7,500 kg with universal clamp 200 x 200 x 190 mm; 7,500 kg with universal clamp 200 x 200 x 190 mm; 7,500 kg with universal clamp 200 x 200 x 190 mm; 7,500 kg with universal clamp 200 x 200 x 190 mm; 8,500 kg with universal clamp 200 x 200 x 190 mm; 8,500 kg with universal clamp 200 x 200 x 190 mm; 8,500 kg with universal clamp 200 x 200 x 190 mm; 8,500 kg with universal clamp 200 x 200 x 190 mm; 8,500 kg with universal clamp 200 x 200 x 190 mm; 8,500 kg with		Art. No.	Туре	Description		nax. test height	transport length	bi-color LCD / LEI	for indoor use	for outdoor use	teleskope-system
89384-UK		89384-M	TT 36S-M	1,8 m spiral cable for earth connection 5036 000 V AC / DC Ut = 1200 V* test height variable up to 6,2 m short version (size S) - 6-part telescope	5		t	<u></u>	1	+	-
89384-UK		89384-K	TT 36S-K		4	6,2 m	1,39 m		•	•	
17 18 18 18 18 18 18 18		89384-UK	TT 36S-UK		1						
1.8 m spiral cable for earth connection 1.8 m spiral cable for earth		89384-UK40	TT 36S-UK40	40 kV connection line for use in switchgears	0-						
## 1		89385-M	TT 1ML-M	1,8 m spiral cable for earth connection 5036 000 V AC / DC $$ Ut = 1200 V* test height variable up to 6,2 m medium version (size M) - 4-part telescope	5	,2 m	70 m				
1808 1808 1808 1808 200 190 mm; 6,500 kg		89385-K	TT 1ML-K		4	9	,			_	
1,8 m spiral cable for earth connection 5036 000 V AC / DC Ut 1200 V* test beight variable up to 8,2 m large version (size L) - 6-part telescope 1800 x 200 x 190 mm; 6,700 kg	9	89385-UK	TT 1ML-UK		\						
1,8 m spiral cable for earth connection 5036 000 V AC / DC Ut 1200 V* test beight variable up to 8,2 m large version (size L) - 6-part telescope 1800 x 200 x 190 mm; 6,700 kg	iSafe TT 3	89384-UK40	TT 36S-UK40	40 kV connection line for use in switchgears	0						
### ### ### ### ### ### ### ### ### ##	Muli	89386-M	TT 1LL-M	1,8 m spiral cable for earth connection 5036 000 V AC / DC Ut = 1200 V* test height variable up to 8,2 m large version (size L) - 6-part telescope	5	,2 m	70 m				
89386-UK 1T 1KLL-UK 1800 x 200 x 190 mm; 7,500 kg with universal clamp and 6 meter 40 kV connection line for use in switchgears 1800 x 200 x 190 mm; 7,500 kg Telescope voltage tester with magnet and 1,8 m spiral cable for earth connection 5036 000 V AC / DC Ut = 1200 V* test height variable up to 10m Xlarge version (size XL) - 6-part telescope 2290 x 200 x 190 mm; 7,700 kg 89387-K TT 1XLL-K with rail foot clamp 2290 x 200 x 190 mm; 8,000 kg 89387-UK TT 1XLL-UK with universal clamp 2290 x 200 x 190 mm; 8,500 kg with universal clamp and 6 meter 40 kV connection line for use in switchgears 2290 x 200 x 190 mm; 8,500 kg		89386-K	TT 1LL-K		4	8	+				
89384-UK40 TT 36S-UK40 89387-M TT 1XLL-M TT 1XLL-M Telescope voltage tester with magnet and 1,8 m spiral cable for earth connection 5036 000 V AC / DC Ut = 1200 V* test height variable up to 10m Xlarge version (size XL) - 6-part telescope 2290 x 200 x 190 mm; 7,700 kg with rail foot clamp 2290 x 200 x 190 mm; 8,000 kg With universal clamp 2290 x 200 x 190 mm; 8,500 kg with universal clamp and 6 meter 40 kV connection line for use in switchgears 2290 x 200 x 190 mm; 8,500 kg		89386-UK	TT 1LL-UK		\						
1,8 m spiral cable for earth connection 5036 000 V AC / DC Ut = 1200 V* test height variable up to 10m Xlarge version (size XL) - 6-part telescope 2290 x 200 x 190 mm; 7,700 kg 89387-K TT 1XLL-K with rail foot clamp 2290 x 200 x 190 mm; 8,000 kg with universal clamp 2290 x 200 x 190 mm; 8,500 kg with universal clamp and 6 meter 40 kV connection line for use in switchgears 2290 x 200 x 190 mm; 8,500 kg		89384-UK40	TT 36S-UK40	40 kV connection line for use in switchgears	0						
89387-K TT 1XLL-K with rail foot clamp 2290 x 200 x 190 mm; 8,000 kg 89387-UK TT 1XLL-UK with universal clamp 2290 x 200 x 190 mm; 8,500 kg 89384-UK40 TT 36S-UK40 with universal clamp and 6 meter 40 kV connection line for use in switchgears 2290 x 200 x 190 mm; 8,500 kg		89387-M	TT 1XLL-M	1,8 m spiral cable for earth connection 5036 000 V AC / DC Ut = 1200 V* test height variable up to 10m Xlarge version (size XL) - 6-part telescope	5	m 0	19 m				
89387-UK TT 1XLL-UK 2290 x 200 x 190 mm; 8,500 kg with universal clamp and 6 meter 40 kV connection line for use in switchgears 2290 x 200 x 190 mm; 8,500 kg		89387-K	TT 1XLL-K		4	_	2,	_			
89384-UK40 TT 36S-UK40 40 kV connection line for use in switchgears 2290 x 200 x 190 mm; 8,500 kg		89387-UK	TT 1XLL-UK		\						
* other reconned voltage from 50 V on on requect		89384-UK40	TT 36S-UK40	40 kV connection line for use in switchgears 2290 x 200 x 190 mm; 8,500 kg	0						

High voltage tester up to 16 kV

	Art. No.	Туре	Description
	89300	HS 5	High voltage tester with two test probes 65000 V AC / 7000 V DC Ut = 50 V with LCD, self-test, frequency indication electrode i, test electrodes interchangeable optional additional electrodes $600 \times 215 \times 85 \text{ mm}$; 1,020 kg
MultiSafe HS 5	89331	HS 5M	High voltage tester with magnet and 3 m connection line for one-sided earth connection 65000 V AC / 7000 V DC Ut = 50 V with LCD, self-test, frequency indication electrode i, test electrodes interchangeable optional additional electrodes $600 \times 215 \times 85 \text{ mm}$; 0,740 kg
	89330	HS 5UK	High voltage tester with universal clamp and 3 m connection line for one-sided earth conne. 65000 V AC / 7000 V DC Ut = 50 V with LCD, self-test, frequency indication electrode i, test electrodes interchangeable optional additional electrodes $600 \times 215 \times 85 \text{ mm}$; 1,400 kg

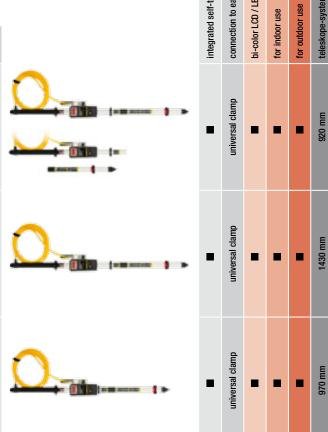
	89304	HS 11	High voltage tester with two test probes $5011\ 000\ V\ AC\ /\ 16\ 000\ V\ DC\ U_t = 50\ V$ with LCD, self-test, frequency indication electrode i, test electrodes interchangeable optional additional electrodes $1180\ x\ 220\ x\ 90\ mm;\ 1,860\ kg$	
MultiSafe HS 11	89305	HS 11M	High voltage tester with magnet and 3 m connection line for one-sided earth connection 5011 000 V AC / 16 000 V DC Ut = 50 V with LCD, self-test, frequency indication electrode i, test electrodes interchangeable optional additional electrodes $1180 \times 220 \times 90 \text{ mm}$; $1,660 \text{ kg}$	•
	89335	HS 11UK	High voltage tester with universal clamp and 3 m connection line for one-sided earth conne. 5011 000 V AC / 16 000 V DC Ut = 50 V with LCD, self-test, frequency indication electrode i, test electrodes interchangeable optional additional electrodes $1180 \times 220 \times 90$ mm; $2,340$ kg	<

	integrated self-test	connection to earth	bi-color LCD / LED rec	for indoor use	for outdoor use	teleskope-system	
	inte	COU	D.	for	for	tele	
	•		•	-			
on	•	magnet	•	•			
nd ne.	•	universal clamp	•	•			
	•		•	•	•		
on	-	magnet	•	•	•		
and ne.		ersal clamp	-	-	-		

High voltage tester 36 kV

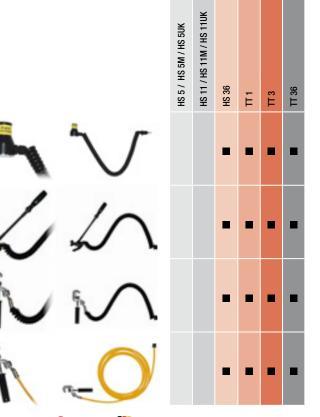
	Art. No.	Туре	Description
	89308	HS 36	High voltage tester with universal clamp and 6 m connection line for one-sided earth connection, demountable for transport transport length = 915 mm
MultiSafe HS 36	89346	HS 36B	High voltage tester with universal clamp and 6 m connection line for one-sided earth connection, not demountable transport length = 1450 mm 5036 000 V AC / DC Ut = 1200 V* with LCD, self-test, frequency indication electrode i, test electrodes interchangeable optional additional electrodes 1500 x 320 x 170 mm; 4,800 kg
	89353	HS 36C	High voltage tester with universal clamp and 6 m connection line for one-sided earth connection, not demountable - compact transport length = 970 mm 5036 000 V AC / DC Ut = 1200 V* with LCD, self-test, frequency indication electrode i, test electrodes interchangeable optional additional electrodes 1200 x 320 x 170 mm; 4,600 kg

*	other	response	voltage	trom	50	v on	on r	equest	



Connection line TT 1 / TT 3 / TT 36 / HS 36


		Art. Nr.	Тур	Description
		89392	TT-LEI-MAG	Spiral cable with magent 1,8 m / 6 kV insulated for TT1 / TT3 / TT36 / HS36 to use on overhead lines up to 36 kV or for switchgears up to 6 kV 250 x 150 x 40 mm; 0,240 kg
	Connection line	89393	TT-LEI-K	Spiral cable with clamp for rail foot 1,8 m / 6 kV insulated for TT1 / TT3 / TT36 / HS36 to use on overhead lines up to 36 kV or for switchgears up to 6 kV 330 x 150 x 40 mm; 0,510 kg
	Con	89394	TT-LEI-UK	Spiral cable with universal clamp 1,8 m / 6 kV insulated for TT1 / TT3 / TT36 / HS36 to use on overhead lines up to 36 kV or for switchgears up to 6 kV 220 x 150 x 40 mm; 0,920 kg
		89395	TT-LEI-UK-40L	Connection cable with universal clamp 6 m / 40 kV insulated for TT1 / TT3 / TT36 / HS36 to use on overhead lines up to 36 kV or for switchgears up to 36 kV



HS 5/ HS 5M / HS 5UK HS 11 / HS 11M / HS 11UK HS 36 TT 1 TT 3 Accessories high voltage and telescope voltage tester Description Art. No. Type Electrode i for HS 5 / HS 11 / HS 36 for testing busbars, 89312 ELEK-iHS15 uncoated length = 15 mm 160 x 100 x 5 mm; 0,005 kg Electrode Y for HS 5 / HS 11 / HS 36 for testing overhead lines, 89316 ELEK-YHS15 uncoated length = 15 mm 160 x 100 x 5 mm; 0,005 kg Electrode N for HS 5 / HS 11 / HS 36 for testing terminal blocks and test holes, 89321 ELEK-NHS15 uncoated length 25 x 5 / 15 x 2 mm 160 x 100 x 5 mm; 0,005 kg Electrode for HS 5 / HS 11 / SPB-S820 / DSP-S850 with i-electrode for tests in test holes or with Y-electrode for test on overhead lines ELEK-S90-HS insertion depth = 90 - 200 mm at d = 8 mmPlease specify electrode shape and length 200 x 25 x 25 mm; 0,070 kg Special-electrode for HS 5 / HS 11 for tests on 4 mm sockets 89317 ELEK-XHB-2 Electrodes flexible plug 160 x 25 x 25 mm; 0,040 kg Leaf spring electrode short for TT 1 / TT 3 for tests on overhead lines or ELEK-TTS 63051 turned for tests on busbars 160 x 100 x 20 mm; 0,015 kg Leaf spring electrode long for TT 1 / TT 3 / TT 36 for tests on overhead lines or 63052 ELEK-TTL turned for tests on busbars 250 x 150 x 20 mm; 0,035 kg v-shaped electrode for TT 1 / TT 3 / TT 36 89325 ELEK-Y-L for tests on overhead lines and busbars 160 x 100 x 25 mm; 0,065 kg Earthing spike, 600 mm, d=12 mm, lightweight version for TT telescope tester 64223 TT-SPI to connect with universal clamp 600 x 80 x 30 mm; 1,00 kg

Accessories high voltage and telescope voltage tester

	Art. No.	Туре	Description	
	84333	HS5-KLT	Artifical leather bag for HS 5 / SPB / ZAP and extensions up to 600 mm with shoulder strap 660 x 210 x 20 mm; 0,230 kg	
	84022	HS5-K0F	Solid box for HS 5 635 x 330 x 140 mm; 3,000 kg	
			Wall holder for HS 5/ HS 11 for fixed mounting inc. screws for fixed mounting 170 x 100 x 20 mm; 0,100 kg	
	84331	HS-KLT	Artifical leather bag for HS 11 with shoulder strap 1200 x 290 x 20 mm; 0,560 kg	
es	84330	HS11-K0F	Solid box for HS 11 1250 x 325 x 140 mm; 6,200 kg	
Bags and cases	84334	HS36-K0F	Hard-top case for HS 36 / HS 36C with trolley wheels, waterproof 1200 x 440 x 160 mm; 10,860 kg	
Be	63041	HS36-WAND	Wall holder for HS 36 / TT 1 / TT 3 / TT 36 inc. screws for fixed mounting 170 x 100 x 20 mm; 0,100 kg	
	84332	ТТ-КЦТ	Artifical leather bag for TT 1 / TT 3 / TT 36 with shoulder strap, suitable for TT size S 330 x 130 x 230 mm; 0,800 kg	
			suitable for TT sizes M and L 330 x 130 x 230 mm; 0,900 kg	
			suitable for TT size XL 330 x 130 x 230 mm; 1,050 kg	
			Solid box for TT 1 / TT 3 / TT 36 suitable for TT sizes S 1450 x 285 x 180 mm; 6,200 kg	
	84336	TT-K0F	Solid box for TT 1 / TT 3 / TT 36 suitable for TT sizes M / L 1800 x 270 x 180 mm; 7,200 kg	Ì



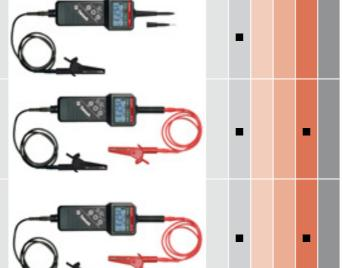
Ex-measuring and testing devices

Earth resistance tester EP 4	Art. No.	Туре	Description
	83302	EP 4	Earth resistance tester / Low-impendance tester in accordance with EN 61557-4 measuring range 0,01 Ω 1999 k Ω including test line 300 x 100 x 50 mm; 0,350 kg
	83301	EP 4Ex	Earth resistance tester / Low-impendance tester in accordance with EN 61557-4 measuring range 0,01 Ω 1999 k Ω including test line Ex-proofed typed 300 x 100 x 50 mm; 0,370 kg



Low resis	High resis	Normal is	Frequenc	Suitable	Voltage n	
-				-		

	83315	ISO 1	Insulation tester / High-impendance tester in accordance with EN 61557-2 measuring range 1 k Ω 20 G Ω including one test lines and one crocodile clips 300 x 100 x 50 mm; 0,400 kg
Insulation tester ISO 1	83310	ISO 1Ex	Insulation tester / High-impendance tester in accordance with EN 61557-2 measuring range 1 k Ω 2 G Ω including two test lines and two crocodile clips Ex-proofed typed 300 x 100 x 50 mm; 0,450 kg
Insul	83313	ISO 1Ex-T	Insulation tester / High-impendance tester in accordance with EN 61557-2 measuring range 1 k Ω 2 G Ω with extended measuring range up to 2T Ω including two test lines and two crocodile clips Ex-proofed typed 300 x 100 x 50 mm; 0,450 kg




Ex-Multimeter	82026	EXM 25LB	Ex-Multimeter with Lithium battery / T6 including test line,
			Ex-proofed typed 220 x 210 x 75 mm; 0,630 kg





Accessories for ISO / EP / EXM measuring and testing devices

	Art. No.	Туре	Description	
	73009	EP-LEI	Test line 0,8 m with 4 mm plug CAT II, with protective cap CAT III 1000 V, black 170 x 100 x 30 mm; 0,045 kg	
	82010	WID	Test line 0,8 m with 4 mm plug CAT II 1000 V in pairs red / black 170 x 100 x 30 mm; 0,090 kg	1
	84311	L-SETR	Test line 1 m with two 4 mm plugs, red including crocodile clip, opening width 20 mm CAT IV 600 V / CAT III 1000 V 170 x 100 x 30 mm; 0,060 kg	
	84314	L-SETS	Test line 1 m with two 4 mm plugs, black including crocodile clip, opening width 20 mm CAT IV 600 V / CAT III 1000 V 170 x 100 x 30 mm; 0,060 kg	
Test lines	73010	ISO-TOL	Test line with two 4 mm plugs, black for teraohm-measuring for high bleeder resistors CAT IV 600 V / CAT III 1000 V 170 x 100 x 15 mm; 0,030 kg	
<u> </u>	73006	EP-DH50	Wire reel with 50 m measuring line with two 4 mm plugs 300 x 150 x 50 mm; 0,670 kg	
	73004	EP-RH50	Decoiler with 50 m measuring line and 4 mm plug and 4 mm socket not suitable for Ex-areas! (only decoiled measuring line in Ex-areas) 200 x 180 x 80 mm; 0,750 kg	
	72010 SPA		Voltage test prods for EXM 24 / 25 for tests in Ex-areas up to 1000 V CAT IV 1000 V 170 x 90 x 50 mm; 0,105 kg	
	84011	DSP-S-ADA	Attachable adapter with 4 mm socket suitable for the connection of test leads CAT IV 600 V / CAT III 1000 V 70 x 20 x 20 mm; 0,015 kg	-
	84312	DSP-S-ADAS	Screwable adapter with 4 mm socket suitable for the connection of test leads CAT IV 600 V / CAT III 1000 V ATTENTION! Thread set required! 120 x 30 x 30 mm; 0,035 kg	



Accessories for ISO / EP / EXM measuring and testing devices

	Art. No.	Туре	Description		EP 4
Accessories	73001	EP-EK	Earth clamp with 4 mm socket 160 x 150 x 30 mm; 0,065 kg		•
	73007	EP-SAW	Sawtooth test prod for EP 4, attachable with 40 mm saw blade 100 x 170 x 20 mm; 0,040 kg		-
	62015	BAT-AIMn	Battery MN 1604 Plus Power Duralock, Al-Mn-block 9 V black/gold approved for EP 4Ex / ISO 1Ex / MZ 1005 120 x 85 x 20 mm; 0,050 kg	(Semption)	•
	72026	EXM-LB3	EXM Lithium battery T6 3,6 V, 2400 mAh / 300 h operation 75 x 25 x 35 mm; 0,055 kg	THE REAL PROPERTY.	
	82318	TMZ 25	Temperature measurement accessory for EXM 25 -80 ° + 600 °C without sensor 280 x 180 x 50 mm; 0,100 kg		
	82107	EXM-TFU	Universal sensor, 250 mm for TMZ 25 600 x 30 x 30 mm; 0,020 kg		
	82108	EXM-TF0	Surface sensor, 110 mm for TMZ 25 600 x 30 x 30 mm; 0,020 kg		

Accessories for ISO / EP / EXM measuring and testing devices

		Art. No.	Туре	Description
	Bags and cases	84025	DSP-COR5	Cloth bag Cordura for DSP 5 / SPB / EP 4 / EP 4Ex / ISO 1 / ISO 1Ex with belt loop not suitable for Ex-areas! 320 x 170 x 15 mm; 0,075 kg
		81030	SP-LED	Leather bag for DSP 5 / SPB / EP 4 / EP 4Ex / ISO 1 / ISO 1Ex with hand strap and shoulder strap 300 x 130 x 60 mm; 0,475 kg
		73021	EP-LED	Leather case for EP 4 / EP 4Ex / ISO 1/ ISO 1Ex and accessories 370 x 240 x 120 mm; 1,480 kg
		82011	EXM-LED	Leather ever-ready bag for EXM with shoulder strap, The tester can remain in the bag during measurement 200 x 180 x 50 mm; 0,370 kg









EP 4	EP 4Ex	ISO 1	ISO 1Ex	Suitable fo	EXM 25
•	•	-	-		
•	•	-	-	-	
•	•	-	-	-	
			-	-	•

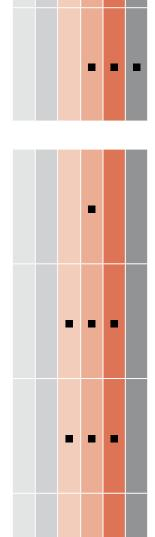
ISO-electrodes	73008	ISO-PROBE	Attachable test probe for ISO 1Ex, CAT III not suitable for Ex-areas! 150 x 100 x 20 mm; 0,015 kg
	73011	ISO-ELR	Annular electrode for surface resistance and volume resistivity, delivery in solid box with calibration plate in accordance with EN 61340-5-1 / 61340-2-3 350 x 315 x 65 mm; 2,300 kg
	73012	ISO-ELVO	Electrode for surface resistance and volume resistivity, in accordance with EN 61340-4-1 / 61340-2-3 For connection, test lead art. 73009 is additionally required. 180 x 80 x 80 mm; 2,32 kg
	73013	ISO-3FUSS	Tripod electrode for floors and surfaces in accordance with EN 1081 240 x 230 x 45 mm; 0,605 kg











Service price list - Repeat examination

- Test certificate with overview of the performed tests, without documentation of the measured values
- detailed review of all functions
- Insulation test with 3 kV / 6 kV / 11 kV or 42 kV
- Inspection mark with the date of the next inspection on the device

Art. No.	Description	
0WH1	Repeat examination for low-voltage tester in accordance to EN 61243-3 and replacing the battery MultiSafe DSP 3 / DSP 4 / DSP 5	- W
0WH1L	Repeat examination for low-voltage tester in accordance to EN 61243-3 and replacing of the internal power cell Prüfball SPB / ZAP Analog und Digital	
0WH1HW	Repeat examination for low-voltage tester in accordance to EN 61243-3 with test of the extension and of the reel with connection cable and replacing of the internal power cell / battery Prüfball SPB 500L-HW MultiSafe DSP-HW / DSP-HW 2	1
0WH2	Repeat examination for earth resistance tester in accordance to EN 61557-4 and replacing the battery OMegaSafe EP 4 / EP 4Ex	- Va
0WH3	Repeat examination for insulation tester in accordance to EN 61557-2 and replacing the battery OMegaSafe ISO 1 / ISO 1Ex	0,
0WH4	Repeat examination for Ex-Multimeter in accordance to EN 61010 VarioSafe EXM 24 / EXM 25	B .
0WH5	Repeat examination for high-voltage tester in accordance to EN 61243-2 and replacing the battery MultiSafe HS 5 / HS 11 / HS 36	
0WH9	Repeat examination for telescope tester in accordance to EN 61243-2 and replacing the battery, sealing of the GRP MultiSafe TT 1 / TT 3 / TT 36	5

	Visual insp	High volta	battery re	calibration	Test mark	Test mark
	-	6 kV	-		-	
	•	6 KV	•		•	
1	•	6 KV	•	only check - in case of deviations, the surcharge for calibration is offered	•	
W B	•	3 KV	•	ions, the surcha	•	
0	•	3 KV	•	in case of deviat	•	
B .	-	3 KV	-	only check -	-	
0	•	7 - 42 KV	•		-	
5	-	6 - 42 kV	•		-	



Test certificate with list of tests carried out, details of the customer and the Serial number of the test object.

Test mark with date of the next inspection is placed on the test object.



Note:

If the measured values differ, a factory calibration is required.


If deficiencies are found during the check, you will receive one separate estimate.

Service price list - Calibration

- Test certificate with overview of the performed tests, with documentation of the measured values
- Calibration of deviating measured values
- detailed review of all functions
- Insulation test with 3 kV / 6 kV / 11 kV or 42 kV
- Inspection mark with the date of the next inspection on the device

	Art. No.	Description	
Calibration	0KAL11	Calibration (incl. repeat examination) for low-voltage tester in accordance to EN 61243-3 and replacing the battery MultiSafe DSP 3 / DSP 4 / DSP 5	- 1/8 3
	0KAL11L	Calibration (incl. repeat examination) for low-voltage tester in accordance to EN 61243-3 and replacing of the internal power cell Prüfball SPB / ZAP Analog und Digital	
	0KAL11HW	Calibration (incl. repeat examination) for low-voltage tester in accordance to EN 61243-3 with test of the extension and of the reel with connection cable and replacing of the internal power cell / battery Prüfball SPB 500L-HW MultiSafe DSP-HW / DSP-HW 2	4
	0KAL2	Calibration (incl. repeat examination) for earth resistance tester in accordance to EN 61557-4 and replacing the battery OMegaSafe EP 4 / EP 4Ex	⊒
	0KAL3	Calibration (incl. repeat examination) for insulation tester in accordance to EN 61557-2 and replacing the battery OMegaSafe ISO 1 / ISO 1Ex	Q
	0KAL4	Calibration (incl. repeat examination) for für Ex-Multimeter in accordance to EN 61010 VarioSafe EXM 24 / EXM 25	
	0KAL5	Calibration (incl. repeat examination) for high-voltage tester in accordance to EN 61243-2 and replacing the battery MultiSafe HS 5 / HS 11 / HS 36	0
	0KAL9	Calibration (incl. repeat examination) for telescope tester in accordance to EN 61243-2 and replacing the battery, sealing of the GRP MultiSafe TT 1 / TT 3 / TT 36	5_
	(C3000000000000000000000000000000000000	*	

		Visual	High vo	battery	calibra	Test ma	Test ma
}		•	6 KV	•	•		•
3	6	•	6 KV	•	•		•
3	1	•	6 KV	•	•		•
	10	-	3 KV	•	•		•
2	0.	-	3 KV	-	-		-
)	E E	-	3 KV	-	-		
		•	7 - 42 KV	-	•		-
2	5	•	6 - 42 kV	•	•		•



Test certificate with list of tests carried out, listing of the measured test values, test conditions, indication of the customer and the serial number of the test object.

Test mark with date of the next inspection is placed on the test object.



If defects are found during the inspection of used equipment, you will receive a separate cost estimate.

Inquiry and order

We are available for your inquiry ...

... direct





+49 2333 759 89

Mon.-Thu. 8:00 h - 16:00 h 8:00 h - 14:00 h

Times UTC+2 (summer) / UTC+1 (winter)



+49 2333 752 57

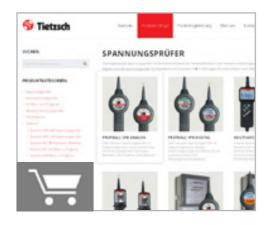


info@tietzsch.de



Rudolph Tietzsch GmbH & Co. KG Willringhauser Str. 18 58256 Ennepetal Germany

... on the internet



www.tietzsch.de

In our online shop you can arrange a selection of products and directly order them.









... or



Contact one of our local electrical retailer.

You will find the retrailer list on en.tietzsch.de/contact/

Quality creates safety.

Rudolph Tietzsch GmbH & Co. KG Willringhauser Straße 18 58256 Ennepetal GERMANY

Fon +49 2333 75989 Fax +49 2333 75257

info@tietzsch.de www.tietzsch.de